MAPD-009492-C2W180



Power divider, 2 Way 180 degree Splitter (also a 1:2 flux coupled balun) 5 to 1200 MHz

M/A-COM Products Rev. V2

Features

- Surface mount
- 180° phase between outputs
- RoHS* compliant
- Available on tape and reel.

Description

M/A Com's MAPD-009492-C2W180 is a 2 way 180° power divider in a low cost, surface mount package. Ideally suited for high volume broadband CATV applications.



Pin configuration

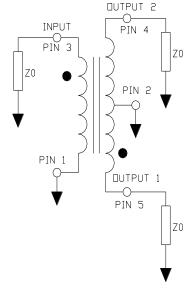
Pin no.	Function	
1	Ground	
2	Ground	
3	Input	
4	Output 2	
5	Output 1	

Ordering information

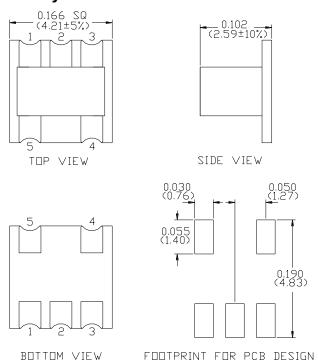
Part number	Description		
MAPD-009492-C2W180	Reel Quantity 2000		
MAPD-009492-C2W1TB	Customer Test Board		

Note: Reference Application Note $\bf M513$ for reel size information.

Schematic



Case style: SM-164



Dimensions in inches [mm] Tolerance: .xx \pm .02, .xxx \pm .010, unless otherwise stated

ADVANCED: Data Sheets contain information regarding a product M/A-COM Technology Solutions is considering for development. Performance is based on target specifications, simulated results, and/or prototype measurements. Commitment to develop is not guaranteed.

PRELIMINARY: Data Sheets contain information regarding a product M/A-COM Technology Solutions has under development. Performance is based on engineering tests. Specifications are typical. Mechanical outline has been fixed. Engineering samples and/or test data may be available. Commitment to produce in volume is not guaranteed.

^{*} Restrictions on Hazardous Substances, European Union Directive 2002/95/

North America Tel: 800.366.2266
 India Tel: +91.80.4155721
 China Tel: +86.21.2407.1588
 Visit www.macomtech.com for additional data sheets and product information.

MAPD-009492-C2W180



Power divider, 2 Way 180 degree Splitter (also a 1:2 flux coupled balun) 5 to 1200 MHz

M/A-COM Products Rev. V2

Electrical Specifications: $T_A = 25$ °C, 0dBm, $Z_0 = 75\Omega$

Parameter	Test Conditions	Units	Min	Тур	Max
Insertion Loss 1 Pin 5-3	5 - 200 MHz 200 - 870 MHz 870 - 1200 MHz	dB dB dB	- - -	0.7 1.3 2.7	1.0 2.5 4.5
Insertion Loss 2 Pin 4-3	5 - 50 MHz 50 - 870 MHz 870 - 1000 MHz 1000 - 1200 MHz	dB dB dB dB	- - - -	0.6 0.6 0.0 -0.3	1.2 0.9 0.5 0.2
Amplitude Balance (Nominal 0dB)	5 - 500 MHz 500 - 870 MHz 870 - 1000 MHz 1000 - 1200MHz	dB dB dB dB	- - - -	0.2 1.3 2.4 3.4	±1.0 ±2.5 ±3.5 ±5.0
Phase Balance (Nominal 180°)	5 - 200 MHz 200 - 870 MHz 870 - 1000 MHz 1000 - 1200 MHz	0 0 0	- - - -	0.1 1.3 4.0 11.0	±3.0 ±9.0 ±13.0 ±20.0
Input Return Loss	5 - 870 MHz 870 - 1000 MHz 1000 - 1200 MHz	dB dB dB	18 17 12	24 22 18	- - -

Absolute maximum ratings

Parameter	Absolute maximum		
RF power	50mW		
Peak IF current	40mA		
Operating Temperature	-40°C to +85°C		
Storage Temperature	-40°C to +85°C		

ADVANCED: Data Sheets contain information regarding a product M/A-COM Technology Solutions is considering for development. Performance is based on target specifications, simulated results, and/or prototype measurements. Commitment to develop is not guaranteed.

PRELIMINARY: Data Sheets contain information regarding a product M/A-COM Technology Solutions has under development. Performance is based on engineering tests. Specifications are typical. Mechanical outline has been fixed. Engineering samples and/or test data may be available. Commitment to produce in volume is not guaranteed.

North America Tel: 800.366.2266
 India Tel: +91.80.4155721
 Europe Tel: +353.21.244.6400
 China Tel: +86.21.2407.1588
 Visit www.macomtech.com for additional data sheets and product information.

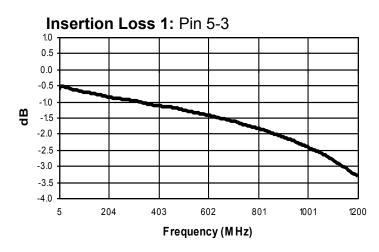
MAPD-009492-C2W180

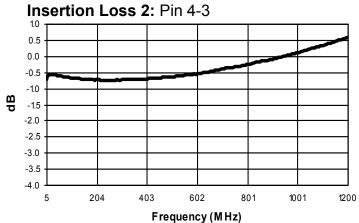


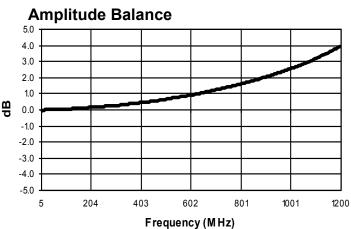
Power divider, 2 Way 180 degree Splitter (also a 1:2 flux coupled balun) 5 to 1200 MHz

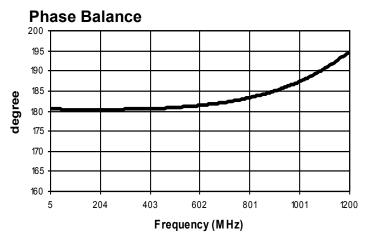
M/A-COM Products Rev. V2

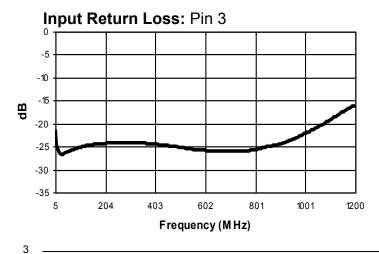
Typical Performance Curves: $T_A = 25^{\circ}C$, $Z_0 = 75\Omega$











ADVANCED: Data Sheets contain information regarding a product M/A-COM Technology Solutions is considering for development. Performance is based on target specifications, simulated results, and/or prototype measurements. Commitment to develop is not guaranteed.

PRELIMINARY: Data Sheets contain information regarding a product M/A-COM Technology Solutions has under development. Performance is based on engineering tests. Specifications are typical. Mechanical outline has been fixed. Engineering samples and/or test data may be available. Commitment to produce in volume is not guaranteed.

North America Tel: 800.366.2266
 India Tel: +91.80.4155721
 Visit www.macomtech.com for additional data sheets and product information.