

date 12/02/2016

page 1 of 4

SERIES: SJ2-252X-SMT | DESCRIPTION: AUDIO JACK

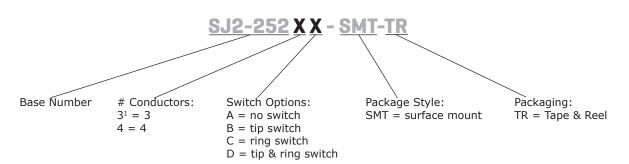
FEATURES

- multiple switch configurations
- low profile design
- reflow solder compatible
- surface mount





PART NUMBER KEY



Note: 1. 3 conductor option only available with tip & ring switch

SPECIFICATIONS

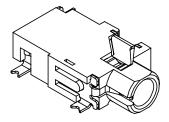
conditions/description	min	typ	max	units
		12		Vdc
			1	А
between terminal and mating plug between terminal in a closed circuit			50 30	mΩ
at 500 Vdc	100			MΩ
for 1 minute			500	Vac
	0.3		3	kg
	-25		85	°C
at a rate of 24 cycles/minute		5,000		cycles
UL94V-0				
2011/65/EU				
	between terminal and mating plug between terminal in a closed circuit at 500 Vdc for 1 minute at a rate of 24 cycles/minute UL94V-0	between terminal and mating plug between terminal in a closed circuit at 500 Vdc 100 for 1 minute 0.3 -25 at a rate of 24 cycles/minute UL94V-0	between terminal and mating plug between terminal in a closed circuit at 500 Vdc 100 for 1 minute 0.3 -25 at a rate of 24 cycles/minute 5,000 UL94V-0	12 1 between terminal and mating plug between terminal in a closed circuit 30 at 500 Vdc 100 for 1 minute 500 0.3 3 -25 85 at a rate of 24 cycles/minute 5,000 UL94V-0

Note:

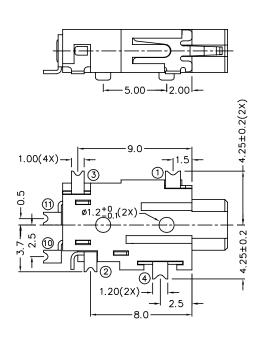
- 2. When measured at a current of less than 100 mA/1 kHz
- 3. All specifications measured at 10~35°C, humidity at 45~85%, under standard atmospheric pressure, unless otherwise noted.

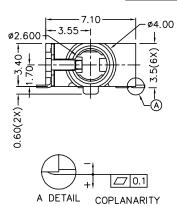
MECHANICAL DRAWING

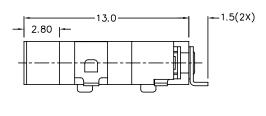
units: mm tolerance: $X.X \pm 0.2 mm$ $X.XX \pm 0.10 mm$ X.XXX ±0.050 mm PCB: ±0.05 mm

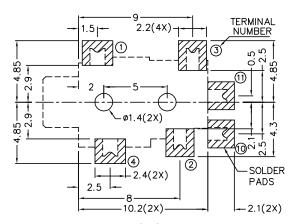


	MATERIAL	PLATING
terminal 1	copper alloy	silver
terminal 2	copper alloy	silver
terminal 3	copper alloy	silver
terminal 4	copper alloy	silver
terminal 10	brass	silver
terminal 11	brass	silver
plastic	PA10T	

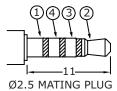








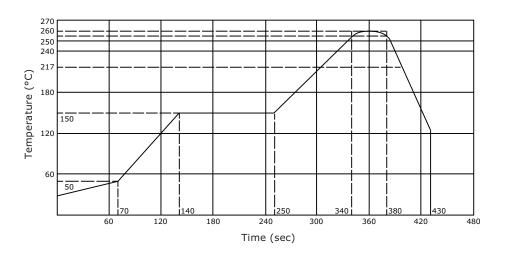
Recommended PCB Layout Top View



Model No.	SJ2-2523D-SMT	SJ2-2524A-SMT	SJ2-2524B-SMT	SJ2-2524C-SMT	SJ2-2524D-SMT
Schematic	04 03 011 010 02	01 04 03 02	01 04 03 010 02	01 04 03 011 02	01 04 03 011 010 010
PIN					
1	NP	sleeve	sleeve	sleeve	sleeve
2	tip	tip	tip	tip	tip
3	ring 1	ring 1	ring 1	ring 1	ring 1
4	ring 2	ring 2	ring 2	ring 2	ring 2
10	tip switch	NP	tip switch	NP	tip switch
11	ring 1 switch	NP	NP	ring 1 switch	ring 1 switch

SOLDERABILITY

parameter	conditions/description	min	typ	max	units
reflow soldering	see reflow profile	255	260	265	°C

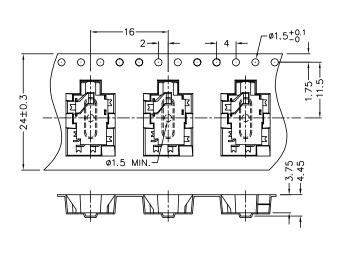


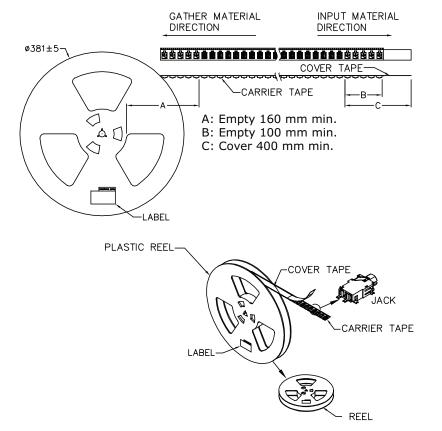
PACKAGING

units: mm

Reel Size: Ø381 mm

Reel QTY: 1,200 pcs per reel





REVISION HISTORY

rev.	description	date
1.0	initial release	12/02/2016

The revision history provided is for informational purposes only and is believed to be accurate.



Headquarters 20050 SW 112th Ave. Tualatin, OR 97062 800.275.4899

Fax 503.612.2383 cui.com techsupport@cui.com

CUI offers a one (1) year limited warranty. Complete warranty information is listed on our website.

CUI reserves the right to make changes to the product at any time without notice. Information provided by CUI is believed to be accurate and reliable. However, no responsibility is assumed by CUI for its use, nor for any infringements of patents or other rights of third parties which may result from its use.