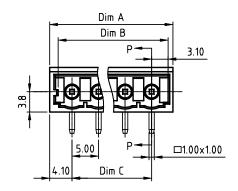
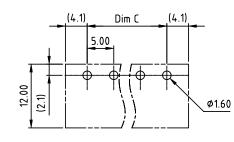
2 FCIconnect.com

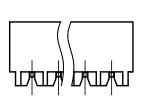
3|

PRODUCT NUMBER PITCH 5.00 mm NCxx71x100J0G

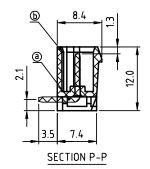




RECOMMENTED P.C.B LAYOUT TOP VIEW



1



Material:

- ●Item@Male contact pin: Copper Tin plated
- ●Item®Terminal(housing): Thermoplastic (UL94V-0)

Electrical: cULus ●Voltage rating: 300V ●Current rating: 88 •Withstanding Voltage: 1.6 KV

-40°C to +115°C Operating temperature: ●Soldering temperature: 260°C±5°C/5 Sec

c us ●Safety Approval:

N = Number of polesDim A = Nx5.0 + 3.2Dim B=Nx5.0+0.7

Dim C = (N-1)x5.0

	poles	Dim A	Dim B	Dim C								
	2-6p	±0.20	+0.15 -0	±0.20								
	6-12p	±0.30	+0.3 -0	±0.30								
	12-24p	±0.40	+0.4 -0	±0.40								

PART NO.: NC xx 7 1 x 1 00J0 G

Color RoHS compliant Solid block 0 Black (RAL9005) (lead<4%) No. of poles 2 Red (RAL3001/D) In copper Alloy 02 2 poles 3 Orange(RAL2011/P) 03 3 poles 4 Yellow(RAL1018/A) 5 Green(RAL6018/T) 24 24 poles 6 Blue (RAL5015/A) 8 Grey(RAL7035/D)

9 White(RAL1102)

C Green(RAL6018/U)

mat'l. code						surface / tolerance				pro	ject [*]	ion	product family										
						ASME Y14.5 √ ASME				E Y14.5			1		TERMINAL BLOCK								
Itr	ecn	no	dr	dat	е	tolera	nces u	nless	otherw	erwise specified				title	•								
						angles b X.±0						MM		TERMINAL BLOCK									
						X°±	1• '=		X.XX:	±0.1		sca	le		PLUGGABLE SOCKET,R					RIGHT	ANG	.E	
						dr	EVIN	ZHONG		042	314	FÇj			dwg	, no			s	heet	: 1 (of 1	size
						engr	EVIN	ZHC	NG	042314				NCxx71x100J0G							١,,		
						chr	HANKE FENG			042314				Nexx/1x10030d							Α4		
						appd SHI JUN			042314				type CUSTOMER Draw							wing			
she	eet	revi	sion	Α																			
ind	index		sheet		1																		

В

form: A4mmXLc

2

PDS: Rev :A 3 STATUS:Released Printed: Jul 01, 4014

В