

# Compact Circuit Protector (CCP)

**Application Note** 







# **Table Of Contents**

Description Pag	ge
Objective	;
Compact Circuit Protector (CCP)	
General Overcurrent Protection Considerations	
Comparison - Fusible Solution	
Comparison - Circuit Breaker Solution	
Control Circuit Applications	
Resistive Heating and Lighting Circuit Applications 8	
Comparison - Motor Circuit Solution	
Motor Circuit Applications	
Comparison - Power Electronic Solution	
Power Electronic Applications	
16AWG and 18AWG Conductors in Industrial Machinery 13	
Global Applications	
DC Applications	
Remote Indication Accessories14	



### **Compact Circuit Protector**

### **Objective:**

This application note explains the use and application of the Cooper Bussmann<sup>®</sup> Compact Circuit Protector (CCP) in industrial control applications, such as industrial control panels, industrial machinery and HVAC equipment. The CCP is a disconnect switch that incorporates the benefits of fusible overcurrent protection in the smallest footprint available in the industry. The CCP is available in four different fusible variations: Class CC, Low-Peak<sup>®</sup> CUBEFuse<sup>®</sup> (with Class J performance characteristics), 10X38, and DC. There are many possible considerations in the selection of

disconnecting means and overcurrent protection for industrial control applications. The most important considerations depend upon the specific application for initial and possible future installations. The CCP offers increased voltage ratings, higher interrupting ratings (IR), enhanced short-circuit current ratings (SCCR), superior protection of circuit components, improved reliability, and flexibility of application, as well as decreased size and cost when compared to equivalently rated alternatives. For industrial control applications, the CCP is the smaller, simpler, better solution as shown in Table 1.

Table 1 – Features and	<b>Benefits</b>	of the CCP
------------------------	-----------------	------------

Better         • Increased component protection         • Enhanced safety and equipment SCCR           • Reliability of overcurrent protection         • Maintenance is not required for fuses           • Accessories – auxiliary contacts and		Feature	Benefit	
All Versions           • DIN-rail mounted         • Ease of installation           • Local open-fuse indication         • Ease of maintenance           • Local open-fuse indication         • Ease of maintenance           • Local-break disconnect rated         • Disconnecting means, isolation of equipment and enhanced safety           • DIN 43880 compliant         • Device interchangeability for global design capabilities           • DIN 43880 compliant         • Device interchangeability for global design capabilities           • UL 98 Listed and cULus Certified         • Suitable for use on main, feeder and branch circuits           • HP rated         • Suitable for use on main, feeder and branch circuits           • 30A (Class CC version), 30A or 60A (CUBEFuse version), 600vac, (straight rated not slash rated)         • Use on any low voltage AC system (solidly grounded, resistance grounded, corner grounded or ungrounded)           • 200kA IR         • Highest possible interrupting rating           • Accepts only Class CC fuses or CLBEFuse         • Increased component SCCR combination ratings           • Meets NFPA 79 and UL 508A requirements for utilization of 16AWG and 18AWG conductors         • Reduced wiring costs for NPFA 79 and UL 508A industrial machinery applications           • UL 508 Listed and cULus         • Size (outge and IR varies with installed modget fuse)         • Flexibility of use for IEC applications or UL supplemental protection applications           • UL 508 Listed and cULus Certi	Smaller	rated circuit breaker • 2/3 the space (footprint) of equivalent	Space-saving design for reduced cost	
• DIN-rail mounted       • Ease of installation         • Local open-fuse indication       • Ease of maintenance         • Load-break disconnect rated       • Disconnecting means, isolation of equipment and enhanced safety         • DIN 43880 compliant       • Device interchangeability for global design capabilities         • OL 98 Listed and cULus Certified       • Device interchangeability for global design capabilities         • UL 98 Listed and cULus Certified       • Suitable for use on main, feeder and branch circuits         • 30A (Class CC version), 30A or 60A (CUBEFuse version), 600Vac, (straight rated not slash rated)       • Use on any low voltage AC system (solidly grounded, resistance grounded, comer grounded or ungrounded)         • 200kA IR       • Highest possible interrupting rating         • Accepts only Class CC fuses or CP-10x38       • Rejects fuses with lower voltage and interrupting ratings         • Current-limiting overcurrent protection       • Increased component SCCR combination ratings         • Meets NFPA 79 and UL 508A industrial machinery applications       • Reduced wiring costs for NPFA 79 and UL 508A industrial machinery applications         • UL 98 Listed and cULus       • Suitabile for use for IEC applications or UL supplemental protection applications         • UL 98 Listed and CULus       • Flexibility of use for IEC applications or UL supplemental protection applications         • UL 98 Listed and CULus Certified       • Flexibility of use for IEC applications or UL supplemental protect			ons	
• Local open-fuse indication       • Ease of maintenance         • Local-break disconnect rated       • Disconnecting means, isolation of equipment and enhanced safety         • DIN 43880 compliant       • Device interchangeability for global design capabilities         • CCP-Class CC or CCP-CUBEFuse       • UL 98 Listed and cULus Certified         • HP rated       • Suitable for use on main, feeder and branch circuits         • 30A (Class CC version), 30A or 60A (CUBEFuse version), 600Vac, (straight rated not slash rated)       • Use on any low voltage AC system (solidly grounded, resistance grounded, corner grounded or ungrounded)         • 200kA IR       • Highest possible interrupting rating         • Accepts only Class CC fuses or CUBEFuse       • Rejects fuses with lower voltage and interrupting ratings         • Current-limiting overcurrent protection       • Increased component SCCR combination ratings         • Meets NFPA 79 and UL 508A requirements for utilization of 16AWG and 18AWG conductors       • Reduced wiring costs for NPFA 79 and UL 508A industrial machinery applications         • UL 508 Listed and cULus       • CCP-10x38       • Flexibility of use for IEC applications or UL supplemental protection applications         • UL 508 Listed and cULus Certified       • Enranch Circuit overcurrent protection available with Cicas CC version). 200A register and its and rating and Circuit overcurrent protection available with cicas CC version). 20A sign of the set of the				
• Lock-out/tag-out provisions       • Disconnecting means, isolation of equipment and enhanced safety         • DIN 43880 compliant       • Device interchangeability for global design capabilities         • OLN 43880 compliant       • Device interchangeability for global design capabilities         • UL 98 Listed and cULus Certified       • Suitable for use on main, feeder and branch circuits         • UL 98 Listed and cULus Certified       • Suitable for use on main, feeder and branch circuits         • 30A (Class CC version), 30A or 60A (CUBEFuse version), 600Vac, (straight rated not slash rated)       • Use on any low voltage AC system (solidly grounded, resistance grounded, corner grounded or ungrounded)         • 200kA IR       • Highest possible interrupting rating         • Current-limiting overcurrent protection       • Increased component SCCR combination ratings         • Current-limiting overcurrent protection       • Increased component SCCR combination ratings         • 30A, 250Vac or less (voltage and IR varies with installed midget fuse)       • Reduced wiring costs for NPFA 79 and UL 508A industrial machinery applications         • 30A, 250Vac or less, (voltage and IR varies with installed fuse rating)       • Flexibility of use for IEC applications or UL supplemental protection applications         • E004074.3 AC23A with 32A all or 25A gG IEC fuse       • CCP-DC         • 80Vdc or less, (voltage and IR varies with installed fuse rating)       • Low-cost DC rated disconnect with overcurrent protection available with Class CC version/. 26A AIR </td <th></th> <td>Local open-fuse indication</td> <td>Ease of maintenance</td>		Local open-fuse indication	Ease of maintenance	
Simpler         • UL 98 Listed and cULus Certified • HP rated         • Suitable for use on main, feeder and branch circuits           • Simpler         • 30A (Class CC version), 30A or 60A (CUBEFuse version), 600Vac, (straight rated not slash rated)         • Use on any low voltage AC system (solidly grounded, resistance grounded, corner grounded or ungrounded)           • 200kA IR         • Highest possible interrupting rating         • Accepts only Class CC fuses or CUBEFuse         • Highest possible interrupting rating           • Accepts only Class CC fuses or CUBEFuse         • Rejects fuses with lower voltage and interrupting ratings           • Current-limiting overcurrent protection         • Increased component SCCR combination ratings           • Meets NFPA 79 and UL 508A requirements for utilization of 16AWG and 18AWG conductors         • Reduced wiring costs for NPFA 79 and UL 508A industrial machinery applications           • 30A, 250Vac or less (voltage and IR varies with installed midget fuse)         • Ilec 60947-3 AC23A with 32A aM or 25A gG IEC fuse         • Flexibility of use for IEC applications or UL supplemental protection applications           • 80Vdc or less, (voltage and IR varies with installed fuse rating)         • Low-cost DC rated disconnect with overcurrent protection           • 80Vdc or less, (voltage and IR varies with installed fuse rating)         • Low-cost DC rated disconnect with overcurrent protection           • UL 98 Listed and cULus Certified (Class CC version), 20kA IR         • Branch Circuit overcurrent protection available with (Class CCR           •		<ul> <li>Lock-out/tag-out provisions</li> <li>Finger-safe - IP20 compliant with</li> </ul>		
CCP-Class CC or CCP-CUBEFuse           • UL 98 Listed and cULus Certified         • Suitable for use on main, feeder and branch circuits           • 30A (Class CC version), 30A or 60A (CUBEFuse version), 600Vac, (straight rated not slash rated)         • Use on any low voltage AC system (solidly grounded, resistance grounded, corner grounded or ungrounded)           • 200kA IR         • Highest possible interrupting rating           • Accepts only Class CC fuses or CUBEFuse         • Rejects fuses with lower voltage and interrupting ratings           • Current-limiting overcurrent protection         • Increased component SCCR combination ratings           • 30A, 250Vac or less (voltage and IR varies with installed midget fuse)         • Reduced wiring costs for NPFA 79 and UL 508A industrial machinery applications           • 30A, 250Vac or less, (voltage and IR varies with installed 10x38 IEC fuse)         • Flexibility of use for IEC applications or UL supplemental protection applications           • 1L 508 Listed and cULus         • SOVdc or less, (voltage and IR varies with installed 10x38 IEC fuse)         • Flexibility of use for IEC applications or UL supplemental protection applications           • 80Vdc or less, (voltage and IR varies with installed fuse rating)         • Low-cost DC rated disconnect with overcurrent protection           • 80Vdc or less, (voltage and IR varies with installed fuse rating)         • Low-cost DC rated disconnect with overcurrent protection           • 102 S0 Listed and cULus Certified (Class CC version), 20kA IR         • Branch Circuit overcurrent pr			Device interchangeability for global design capabilities	
• HP rated       • Suitable for use on main, feeder and branch circuits         • Simpler       • 30A (Class CC version), 30A or 60A (CUBEFuse version), 600Vac, (straight rated not slash rated)       • Use on any low voltage AC system (solidly grounded, resistance grounded, corner grounded or ungrounded)         • 200kA IR       • Highest possible interrupting rating         • Accepts only Class CC fuses or CUBEFuse       • Rejects fuses with lower voltage and interrupting ratings         • Current-limiting overcurrent protection       • Increased component SCCR combination ratings         • Meets NFPA 79 and UL 508A requirements for utilization of 16AWG and 18AWG conductors       • Reduced wiring costs for NPFA 79 and UL 508A industrial machinery applications         • 30A, 250Vac or less (voltage and IR varies with installed midget fuse)       • Flexibility of use for IEC applications or UL supplemental protection applications         • 1EC 60947-3 AC23A with 32A alM or 25A gG IEC fuse       • Low-cost DC rated disconnect with overcurrent protection         • 80Vdc or less, (voltage and IR varies with installed fuse rating)       • Low-cost DC rated disconnect with overcurrent protection         • U 198 Listed and cULus Certified (Class CC version), 20kA IR       • Branch Circuit overcurrent protection available with Class CC version         • Higher ratings: voltage, interrupting rating and SCCR       • Enhanced safety and equipment SCCR         • Higher ratings: voltage, interrupting rating and SCCR       • Enhanced safety and equipment SCCR		CCP-Class CC or		
Simpler       30A or 60A (CUBEFuse version), 600Vac, (straight rated not slash rated)       resistance grounded, corner grounded or ungrounded)         • 200kA IR       • Highest possible interrupting rating         • Accepts only Class CC fuses or CUBEFuse       • Rejects fuses with lower voltage and interrupting ratings         • Current-limiting overcurrent protection       • Increased component SCCR combination ratings         • Meets NFPA 79 and UL 508A requirements for utilization of 16AWG and 18AWG conductors       • Reduced wiring costs for NPFA 79 and UL 508A industrial machinery applications         • 30A, 250Vac or less (voltage and IR varies with installed midget fuse)       • Flexibility of use for IEC applications or UL supplemental protection applications         • 1L 508 Listed and cULus       • 32A, 600Vac or less, (voltage and IR varies with installed 10x38 IEC fuse)       • Flexibility of use for IEC applications or UL supplemental protection applications         • ECCP-DC       • 80Vdc or less, (voltage and IR varies with installed fuse rating)       • Low-cost DC rated disconnect with overcurrent protection varies with installed fuse rating)       • Low-cost DC rated disconnect with overcurrent protection available with (Class CC version), 20kA IR         • Higher rating s: voltage, interrupting rating and SCCR       • Enhanced safety and equipment SCCR       • Ease of design, flexibility of use and reduced misapplications         • Increased component protection       • Enhanced safety and equipment SCCR       • Maintenance is not required for fuses			Suitable for use on main, feeder and branch circuits	
• Accepts only Class CC fuses or CUBEFuse       • Rejects fuses with lower voltage and interrupting ratings         • Current-limiting overcurrent protection       • Increased component SCCR combination ratings         • Meets NFPA 79 and UL 508A requirements for utilization of 16AWG and 18AWG conductors       • Reduced wiring costs for NPFA 79 and UL 508A industrial machinery applications         • 30A, 250Vac or less (voltage and IR varies with installed midget fuse)       • Rekuced wiring costs for NPFA 79 and UL 508A industrial machinery applications         • UL 508 Listed and cULus       • 32A, 600Vac or less, (voltage and IR varies with installed 10x38 IEC fuse)       • Flexibility of use for IEC applications or UL supplemental protection applications         • IEC 60947-3 AC23A with 32A aM or 25A gG IEC fuse       • CCP-DC         • 80Vdc or less, (voltage and IR varies with installed fuse rating)       • Low-cost DC rated disconnect with overcurrent protection varies with installed fuse rating)         • UL 98 Listed and cULus Certified (Class CC version), 20KA IR       • Branch Circuit overcurrent protection available with Class CC version         • Higher ratings: voltage, interrupting rating and SCCR       • Enhanced safety and equipment SCCR         • Increased component protection       • Enhanced safety and equipment SCCR         • Reliability of overcurrent protection       • Maintenance is not required for fuses	Simpler	30A or 60A (CUBEFuse version),		
CUBEFuse       • Rejects fuses with lower voltage and interrupting ratings         • Current-limiting overcurrent protection       • Increased component SCCR combination ratings         • Meets NFPA 79 and UL 508A requirements for utilization of 16AWG and 18AWG conductors       • Reduced wiring costs for NPFA 79 and UL 508A industrial machinery applications         • 30A, 250Vac or less (voltage and IR varies with installed midget fuse)       • Reduced wiring costs for NPFA 79 and UL 508A industrial machinery applications         • 30A, 250Vac or less (voltage and IR varies with installed 10x38 IEC fuse)       • Flexibility of use for IEC applications or UL supplemental protection applications         • 1EC 60947-3 AC23A with 32A aM or 25A gG IEC fuse       • CCP-DC         • 80Vdc or less, (voltage and IR varies with installed fuse rating)       • Low-cost DC rated disconnect with overcurrent protection varies with installed fuse rating)         • UL 98 Listed and cULus Certified (Class CC version), 20kA IR       • Branch Circuit overcurrent protection available with Class CC version)         • Higher ratings: voltage, interrupting rating and SCCR       • Ease of design, flexibility of use and reduced misapplications         • Increased component protection       • Enhanced safety and equipment SCCR         • Reliability of overcurrent protection       • Maintenance is not required for fuses		• 200kA IR	<ul> <li>Highest possible interrupting rating</li> </ul>	
• Meets NFPA 79 and UL 508A requirements for utilization of 16AWG and 18AWG conductors       • Reduced wiring costs for NPFA 79 and UL 508A industrial machinery applications         • 30A, 250Vac or less (voltage and IR varies with installed midget fuse) • UL 508 Listed and cULus • 32A, 600Vac or less, (voltage and IR varies with installed 10x38 IEC fuse) • IEC 60947-3 AC23A with 32A aM or 25A gG IEC fuse       • Flexibility of use for IEC applications or UL supplemental protection applications         • 80Vdc or less, (voltage and IR varies with installed fuse rating) • UL 98 Listed and cULus Certified (Class CC version), 20kA IR       • Low-cost DC rated disconnect with overcurrent protection • Branch Circuit overcurrent protection available with Class CC version         • Higher ratings: voltage, interrupting rating and SCCR       • Enhanced safety and equipment SCCR • Maintenance is not required for fuses			Rejects fuses with lower voltage and interrupting ratings	
requirements for utilization of 16AWG and 18AWG conductors       • Reduced wiring costs for NPFA 79 and UL 508A industrial machinery applications         • 30A, 250Vac or less (voltage and IR varies with installed midget fuse)       • IL 508 Listed and cULus         • 32A, 600Vac or less, (voltage and IR varies with installed 10x38 IEC fuse)       • Flexibility of use for IEC applications or UL supplemental protection applications         • IEC 60947-3 AC23A with 32A aM or 25A gG IEC fuse       • CCP-DC         • 80Vdc or less, (voltage and IR varies with installed fuse rating)       • Low-cost DC rated disconnect with overcurrent protection         • UL 98 Listed and cULus Certified (Class CC version), 20kA IR       • Branch Circuit overcurrent protection available with Class CC version         • Higher ratings: voltage, interrupting rating and SCCR       • Ease of design, flexibility of use and reduced misapplications         • Increased component protection       • Enhanced safety and equipment SCCR         • Reliability of overcurrent protection       • Maintenance is not required for fuses		Current-limiting overcurrent protection	<ul> <li>Increased component SCCR combination ratings</li> </ul>	
CCP-10x38         • 30A, 250Vac or less (voltage and IR varies with installed midget fuse)         • UL 508 Listed and cULus       • 32A, 600Vac or less, (voltage and IR varies with installed 10x38 IEC fuse)       • Flexibility of use for IEC applications or UL supplemental protection applications         • IEC 60947-3 AC23A with 32A aM or 25A gG IEC fuse       • CCP-DC         • 80Vdc or less, (voltage and IR varies with installed fuse rating)       • Low-cost DC rated disconnect with overcurrent protection         • UL 98 Listed and cULus Certified (Class CC version), 20kA IR       • Branch Circuit overcurrent protection available with Class CC version         • Higher ratings: voltage, interrupting rating and SCCR       • Ease of design, flexibility of use and reduced misapplications         • Increased component protection       • Enhanced safety and equipment SCCR         • Reliability of overcurrent protection       • Maintenance is not required for fuses		Meets NFPA 79 and UL 508A     requirements for utilization of 16AWG		
Better       varies with installed midget fuse)       • UL 508 Listed and cULus       • Flexibility of use for IEC applications or UL supplemental protection applications         • UL 508 Listed and cULus       • 32A, 600Vac or less, (voltage and IR varies with installed 10x38 IEC fuse)       • Flexibility of use for IEC applications or UL supplemental protection applications         • IEC 60947-3 AC23A with 32A aM or 25A gG IEC fuse       • CCP-DC         • 80Vdc or less, (voltage and IR varies with installed fuse rating)       • Low-cost DC rated disconnect with overcurrent protection         • UL 98 Listed and cULus Certified (Class CC version), 20kA IR       • Branch Circuit overcurrent protection available with Class CC version         • Higher ratings: voltage, interrupting rating and SCCR       • Ease of design, flexibility of use and reduced misapplications         • Increased component protection       • Enhanced safety and equipment SCCR         • Reliability of overcurrent protection       • Maintenance is not required for fuses			0x38	
• 80Vdc or less, (voltage and IR varies with installed fuse rating)       • Low-cost DC rated disconnect with overcurrent protection         • UL 98 Listed and cULus Certified (Class CC version), 20kA IR       • Branch Circuit overcurrent protection available with Class CC version         • Higher ratings: voltage, interrupting rating and SCCR       • Ease of design, flexibility of use and reduced misapplications         • Increased component protection       • Enhanced safety and equipment SCCR         • Reliability of overcurrent protection       • Maintenance is not required for fuses		<ul> <li>30A, 250Vac or less (voltage and IR varies with installed midget fuse)</li> <li>UL 508 Listed and cULus</li> <li>32A, 600Vac or less, (voltage and IR varies with installed 10x38 IEC fuse)</li> <li>IEC 60947-3 AC23A with 32A aM or</li> </ul>		
varies with installed fuse rating)       • Low-cost DC rated disconnect with overcurrent protection         • UL 98 Listed and cULus Certified (Class CC version), 20kA IR       • Branch Circuit overcurrent protection available with Class CC version         • Higher ratings: voltage, interrupting rating and SCCR       • Ease of design, flexibility of use and reduced misapplications         • Increased component protection       • Enhanced safety and equipment SCCR         • Reliability of overcurrent protection       • Maintenance is not required for fuses			-DC	
(Class CC version), 20kA IR         Class CC version           • Higher ratings: voltage, interrupting rating and SCCR         • Ease of design, flexibility of use and reduced misapplications           • Increased component protection         • Enhanced safety and equipment SCCR           • Reliability of overcurrent protection         • Maintenance is not required for fuses		varies with installed fuse rating)		
Better         • Ease of design, nexibility of use and reduced misapplications           • Ease of design, nexibility of use and reduced misapplications           • Increased component protection         • Enhanced safety and equipment SCCR           • Reliability of overcurrent protection         • Maintenance is not required for fuses           • Accessories – auxiliary contacts and         • Maintenance is not required for fuses		(Class CC version), 20kA IR		
Reliability of overcurrent protection     Maintenance is not required for fuses     Accessories – auxiliary contacts and		rating and SCCR	• Ease of design, flexibility of use and reduced misapplications	
Reliability of overcurrent protection     Maintenance is not required for fuses     Accessories – auxiliary contacts and	Better			
• Instant remote communication (switch and fuse status)		Accessories – auxiliary contacts and	Maintenance is not required for fuses     Instant remote communication (switch and fuse status)	



### **Compact Circuit Protector - Product Overview & Accessories**

CCP-Class CC (AC applications)



Catalog number: CCP-1-30CC (1-Pole), CCP-2-30CC (2-Pole), CCP-3-30CC (3-Pole)



Recommended Fuses: LP-CC, KTK-R or FNQ-R

### CCP-CUBEFuse (AC applications)



Catalog number: 30A maximum CCP-1-30CF (1-Pole), CCP-2-30CF (2-Pole), CCP-3-30CF (3-Pole)

60A maximum CCP-1-60CF (1-Pole), CCP-2-60CF (2-Pole), CCP-3-60CF (3-Pole)



Recommended Fuses: TCF (indicating)

TCF\_RN (non-indicating)

CCP-10x38 (AC applications)



Catalog number: CCP-1-30M (1-Pole), CCP-2-30M (2-Pole), CCP-3-30M (3-Pole)



Recommended Fuses: KTK, FNQ, FNM, C10G or C10M

CCP-DC (DC applications)



Catalog number: CCP-1-DCC (Class CC fuse, 1-pole)

Recommended Fuse: LP-CC

**Accessories** 



Catalog number: CCP-1-DCM (Midget fuse, 1-pole)

Recommended Fuse: KLM



Catalog number: CCP-PLC-IND

Wired remote fuse indication for PLC applications



Catalog number: CCP-AUX

Auxiliary contacts NO+NC for switch status



Catalog number: ICM-DIN

Intelligent circuit monitor for Cooper InVision™ Downtime Reduction System



### **General Overcurrent Protection Considerations:**

The CCP provides a simple, compact, cost-effective solution with reliable overcurrent protection and load-break disconnect capabilities not possible with existing fuseholders, fusible switches or mechanical overcurrent devices.

### **Comparison – Fusible Solutions:**

The CCP is very versatile since it is the smallest, most cost effective UL 98 branch circuit disconnect with branch circuit rated overcurrent protection. The CCP can replace Class CC

or J fuse holders with the added benefit of providing a disconnecting means. It can be used to replace a UL 508 disconnect (marked manual motor controller) combined with fuses providing a motor circuit disconnect. Compared to existing Class CC or J fusible UL 98 disconnects, the CCP has the same ratings and capabilities but with smaller size and lower cost. Table 2 illustrates the size and application comparison of fusible overcurrent devices. Red Italic text indicates limitations of devices.

#### Table 2 - CCP Compared to Fuse Holder, Disconnect with Fuses, and Fusible Disconnect

	UL 98 Listed CCP with Class CC Fuses or CUBEFuse®	UL 4248 Listed Class CC Fuse Holder with Class CC Fuses or CUBEFuse with Fuse Holder	UL 4248 Listed Class CC Fuse Holder with Class CC Fuses and UL 508 Listed Disconnect (Manual Motor Controller)	UL 508 Listed Disconnect (Manual Motor Controller) with Integral Class CC Fuses	UL 98 Listed Disconnect with UL 4248 Listed Class CC Fuse Holder with Class CC Fuses	UL 98 Listed Class CC Fusible Disconnect with Class CC or J Fuses
Relative Size Comparison						
Branch Circuit Overcurrent Protection	Yes	Yes	Yes	Yes	Yes	Yes
Branch Circuit Disconnect	Yes	No	No	No	Yes	Yes
Motor Circuit Disconnect	Yes	No	Yes*	Yes*	Yes	Yes
Feeder Circuit Overcurrent Protection	Yes	Yes	N/A**	N/A**	Yes	Yes
Feeder Circuit Disconnect	Yes	No	No	No	Yes	Yes
Cost	\$\$-\$\$\$	\$-\$\$	\$\$\$***	\$\$\$	\$\$\$\$***	\$\$\$\$

\*Manual motor controller must be additionally marked "Suitable as Motor Disconnect" and be installed on the loadside of the final Branch Circuit overcurrent protective device \*\* Class CC fuse can provide feeder circuit overcurrent protection but UL 508 manual motor controller cannot be applied in a feeder circuit

\*\*\*CUBEFuse with fuse holder could be used in place of Class CC fuse holder with Class CC fuses at additional cost



### **Comparison - Circuit Breaker Solutions:**

The CCP can replace low rated circuit breakers or misapplied supplementary protectors in branch circuit applications and provide a higher short-circuit current rating at a similar or lower cost. The CCP is a cost-effective solution similar in size to a supplementary protector or lighting style circuit breaker, but with higher voltage ratings and higher interrupting ratings while providing better current-limiting overcurrent protection. Compared to an equivalently rated industrial circuit breaker, the CCP is onethird the size. Table 3 shows the size and rating differences between the CCP and a supplementary protector, lighting circuit breaker (240V, 480/277V or 600/347V) and fully rated (600V) industrial circuit breaker. Red Italic text indicates devices limitations.

#### Table 3 – CCP Compared to Supplementary Protector, Lighting Circuit Breakers, and Fully Rated Industrial Circuit Breakers

	UL 98 Listed CCP with Class CC Fuses or CUBEFuse <sup>®</sup>	UL 1077 Recognized Supplementary Protector	UL 489 Listed Circuit Breaker	UL 489 Listed Circuit Breaker	UL 489 Listed Circuit Breaker
Relative Size Comparison					
Branch or Feeder Circuit Overcurrent Protection	Yes	Νο	Yes	Yes	Yes
Branch or Feeder Circuit Disconnect	Yes	No	Yes	Yes	Yes
Voltage Rating (AC)	600∨	Typically 277V or less	Typically 240V or less	Typically 480/277V or 600/347V <sup>†</sup>	Typically 600V or less
Interrupting Rating	200kA	Typically 5-10kA	Typically 10-14kA	Typically 14kA-18kA	Varies 14kA -100kA*
Overcurrent Protection Method	Class CC fuse or CUBEFuse	Thermal magnetic trip	Thermal magnetic trip	Thermal magnetic trip	Thermal magnetic trip
Cost	\$\$-\$\$\$	\$	\$\$	\$\$\$	\$\$\$\$

\*Cost increases as interrupting rating increases

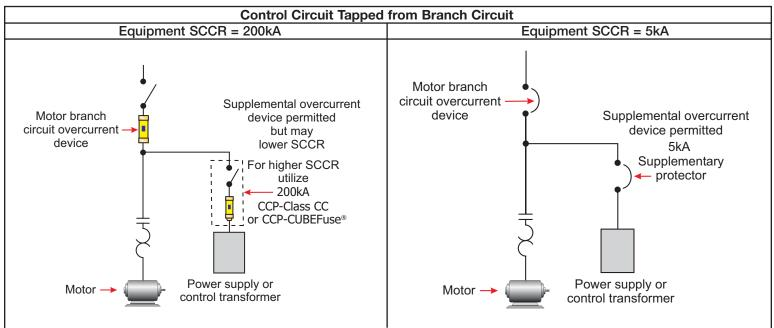
+Limits application to solidly grounded wye systems only, not permitted on ungrounded, resistance grounded or corner grounded systems

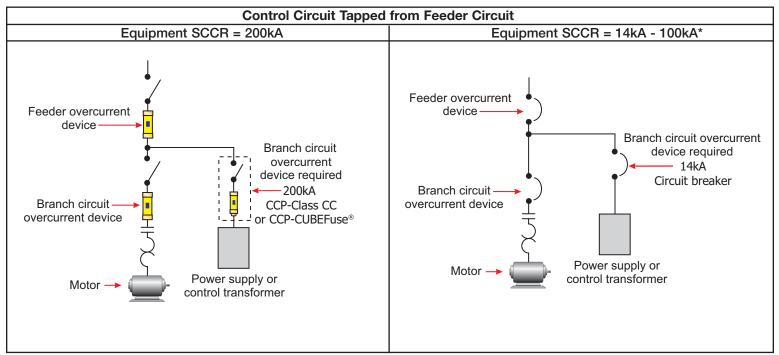
### **COOPER** Bussmann

### **Control Circuit Applications:**

When control circuit transformers or power supplies are tapped from the feeder circuit, UL 508A requires protection of the control circuit by a branch circuit overcurrent device. When tapped from the branch circuit, only supplemental overcurrent protection is required. However, in both cases, the equipment SCCR cannot be higher than the interrupting rating of the control circuit overcurrent device. The CCP can be used in these applications to provide costeffective overcurrent protection, high interrupting rating and increased equipment SCCR. Where supplemental protectors and standard circuit breakers are used, the voltage rating and interrupting rating limits the application of equipment unless more expensive circuit breakers with higher ratings are used. Table 4 compares the CCP with supplemental protectors and circuit breakers for these applications.

Table 4 – CCP Compared to Circuit Breakers in Protection of Control Circuits





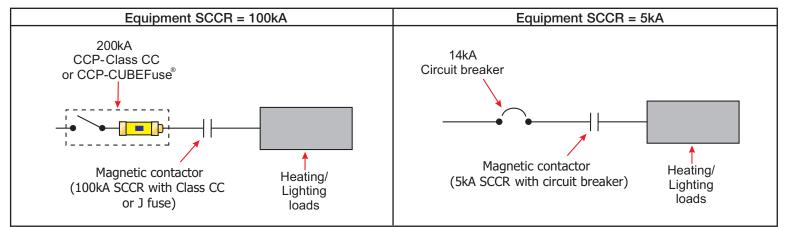
Note: Power supplies must be listed for use with the overcurrent device selected. A manual motor protector cannot be used for overcurrent protection of power supplies tapped from the feeder circuit or the branch circuit.

\*Cost increases with higher interrupting rating



# Resistive Heating and Lighting Circuit Applications:

Branch circuit overcurrent devices are required for protection of resistive heating and lighting circuits. Low rated circuit breakers or misapplied supplementary protectors are sometimes used in these applications. Although the voltage and interrupting rating of the circuit breaker can be increased (resulting in increased cost), other circuit components, such as magnetic contactors, may have low short-circuit current ratings when protected by circuit breakers. The low interrupting ratings or low component SCCR will limit the equipment SCCR. As shown in Table 5, with circuit breaker protection, the equipment is limited to an SCCR of 5kA due to the 5kA SCCR rating of the magnetic contactor when protected by a circuit breaker. The CCP is a cost-effective solution that does not limit the SCCR and can be used to raise the SCCR of components such as a magnetic contactor. Therefore, it is easier to achieve higher equipment SCCR utilizing the CCP.



### Table 5 – CCP Compared to Circuit Breakers in Protection of Heating/Lighting Circuits

### **Common Misapplications in Branch Circuits**

### **Misuse of IEC Protective Devices and Disconnects**

Sometime equipment designed and assembled to IEC electrical system and equipment standards (intended for installation in countries using the IEC electrical safety system) is shipped to the United States. This equipment may not meet the North American electrical safety system requirements, which includes the National Electrical Code®, North American product standards/certifications, such as to UL, and local installation codes/inspection by the authority having jurisdiction (AHJ). For such equipment, it is common to have IEC overcurrent protective devices protecting branch circuits. This can create issues since these IEC devices are typically not rated for overcurrent protection of branch circuits for North American electrical systems and equipment. However, if the equipment is installed in the United States, all branch circuits must be protected by UL Listed branch circuit overcurrent devices and disconnects suitably rated for the application. The CCP can be used to retrofit IEC overcurrent protection and disconnect devices in equipment for proper

installation in the United States. If done, the sizing of the CCP and overcurrent protection should be per the NEC<sup>®</sup> (National Electrical Code) and other applicable codes and standards.

# Misuse of Manual Motor Starters and Self-Protected Starters

Manual motor starters (also known as Manual Motor Protectors or MMP), are permitted to provide overload protection for motor circuits. Self-protected starters (SPS) are permitted to provide overload and short-circuit protection for motor branch circuits. However, it is not uncommon to see these devices misapplied as protection of non-motor loads and even feeder circuits. Manual motor protectors and self-protected starters can never be used for branch circuit overcurrent protection of non-motor loads such as resistive heating, lighting, power supplies, or general-purpose circuits. Also, these devices can not be used for feeder circuit protection. The CCP can replace misapplied manual motor protectors and self-protected starters in non-motor applications.



### **Motor Circuit Solution Comparison:**

The CCP with a magnetic starter is a cost-effective, compact solution for motor circuits. Table 6 is a size and application comparison of the CCP with a magnetic starter compared to fuse and fuseholder with a magnetic starter, self-protected starter with a magnetic contactor, fuse and fuseholder with a manual motor protector and magnetic contactor, instantaneous-trip circuit breaker (also known as motor circuit protector or MCP) with magnetic starter, and inverse-time circuit breaker with magnetic starter. Red italic text indicates limitations of devices.

Table 6 – CCP and Magnetic Starter	Compared to Other Motor Circuit Protective Devices
------------------------------------	--

	UL 98 Listed CCP with Class CC Fuses or CUBEFuse <sup>®</sup> and Magnetic Starter	UL 4248 Listed Class CC Fuse Holder with Class CC Fuses or CUBEFuse with Fuse Holder and Magnetic Starter	UL 508 Listed Self- Protected Starter (SPS) and Magnetic Contactor	UL 4248 Listed Class CC Fuse Holder with Class CC Fuses or CUBEFuse with Fuse Holder and Manual Motor Protector (MMP) and Magnetic Contactor	UL 489 Recognized Motor Circuit Protector (MCP) and Magnetic Starter**	UL 489 Listed Circuit Breaker and Magnetic Starter
Branch Circuit Overcurrent Protection	Yes	Yes	Yes <sup>†††</sup>	Yes	Yes**	Yes
Motor Circuit Disconnect	Yes	No	Yes	Yes*	Yes**	Yes
Voltage Rating	600∨	600V	Typically 480/277√ <sup>†</sup> or 600/347√ <sup>†</sup>	Typically 480V or 600V	Typically 600V	Typically 600V
SCCR	Typically 100kA	Typically 100kA	Typically 30kA or 65kA <sup>††</sup>	Typically 30kA or 65kA <sup>††</sup>	Varies 14kA to 100kA <sup>***</sup>	Varies 14kA to 100kA <sup>***</sup>
High SCCR with Multiple Manufacturers	Yes	Yes	No	No	No	No
Cost	\$\$-\$\$\$	\$-\$\$	\$-\$\$	\$\$\$-\$\$\$\$	\$\$\$\$	\$\$\$\$

\* If on loadside of the final Branch Circuit overcurrent device and MMP is marked "Suitable as Motor Disconnect"

\*\* Must be part of a listed combination, typically from same manufacturer

\*\*\* Cost increases as interrupting rating increases

† Limits application to solidly grounded wye systems only, not permitted on ungrounded, resistance grounded or corner grounded systems

†† SCCR is lower at higher voltage rating

††† May require additional accessories such as line side terminals, to be used as a self-protected starter

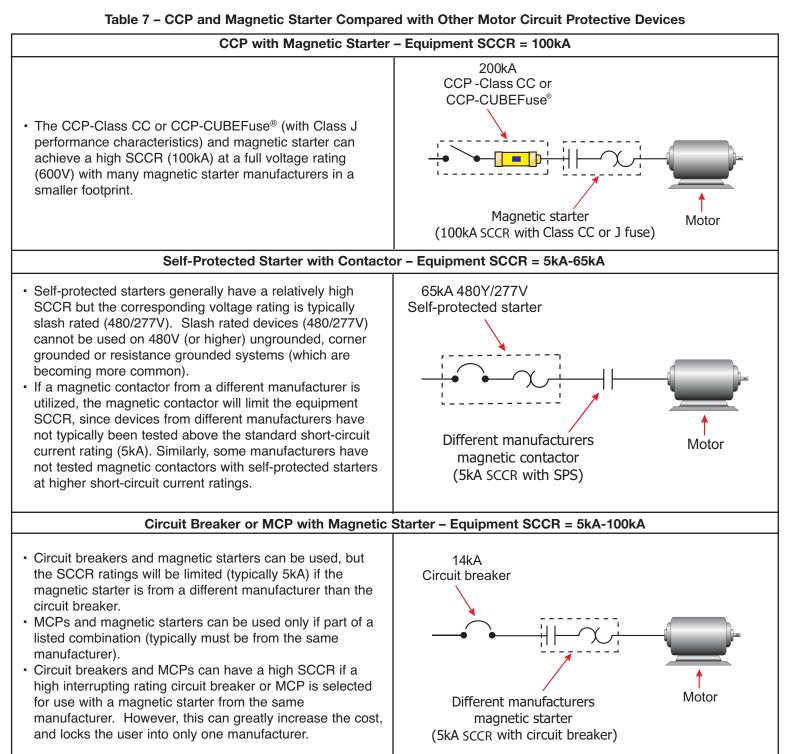


### **Motor Circuit Applications:**

In motor circuit applications, several important considerations must be analyzed to determine the best solution for the specific application. The first consideration is the ability to disconnect, isolate and lockout/tagout the motor for maintenance and enhanced safety. Other important considerations to assure flexibility of design and applications for motor circuits are:

- Increased interrupting ratings and short-circuit current ratings
- Increased voltage ratings
- Ratings with variety of components and manufacturers

Table 7 compares the three most common motor circuit alternatives that provide disconnection, isolation and lockout/tagout capabilities and the effect on the other important considerations.



**COOPER** Bussmann

### **Power Electronics Solution Comparison:**

The CCP with a drive is a cost-effective, compact solution for protection of power electronic devices, such as variable frequency drives (VFD). Table 8 is a size and application

comparison of the CCP with a drive compared to fuse and fuse holder with a drive, self-protected starter with a drive, MCP with a drive, and a circuit breaker with a drive. Red Italic text indicates limitations of devices.

	UL 98 Listed CCP-Class CC or CCP-CUBEFuse <sup>®</sup> and VFD	UL 4248 Listed Class CC Fuse Holder with Class CC Fuses or CUBEFuse with Fuse Holder and VFD	UL 508 Listed Self-Protected Starter (SPS) and and VFD	UL 489 Recognized Motor Circuit Protector (MCP) and and VFD*	UL 489 Listed Circuit Breaker and VFD
Branch Circuit Overcurrent Protection	Yes	Yes	Yes	Yes <sup>*</sup>	Yes
Motor Circuit Disconnect	Yes	No	Yes	Yes*	Yes
Voltage Rating	600V	600V	Typically 480/277V <sup>††</sup>	Typically 600V	Typically 600V
SCCR	Typically 100kA <sup>**</sup>	Typically 100kA <sup>**</sup>	Typically 5kA-65kA <sup>***</sup>	<i>Typically</i> 5kA <sup>†</sup>	<i>Typically</i> 5kA
High SCCR With Multiple	Yes	Yes	No	No	No
Manufacturers Cost	\$\$-\$\$\$	\$-\$\$	\$\$	\$\$\$\$	\$\$\$\$

### Table 8 – CCP and Drive Compared with Other Overcurrent Protective Devices and Drives

\* Must be part of a listed combination

\*\* Verify SCCR rating with drive manufacturer

\*\*\* 65kA SCCR may be available if self-protected starter is from the same manufacturer as the drive and tested above standard short-circuit current ratings † Only if MCP is from the same manufacturer and listed for use with the drive

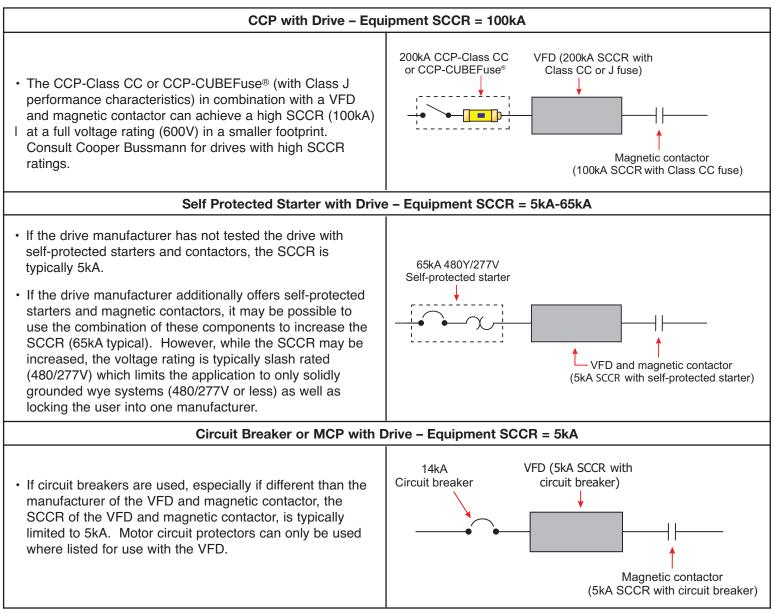
++ Limits application to solidly grounded wye systems only, not permitted on ungrounded, resistance grounded or corner grounded systems



### **Power Electronics Applications:**

In power electronics applications, the same considerations exist as motor circuit applications. Table 9 compares the three most common power electronic overcurrent protective device options and the impact on the SCCR and other important considerations.

### Table 9 – CCP and Drive Compared with Other Overcurrent Protective Devices and Drives





# 16AWG and 18AWG Conductors in Industrial Machinery:

Typically 14AWG conductors or larger are required for use in power circuits. However, 16AWG and 18AWG conductors are permitted for motor and non-motor circuits under specified conditions per NFPA 79 (12.6.1.1 and 12.6.1.2) and UL 508A (66.5.4 Exception and Table 66.1A). The use of

16AWG and 18AWG conductors reduces wiring costs in industrial machinery. Table 10 below illustrates where Class CC or J fuses (including CUBEFuse<sup>®</sup>) can be utilized for protection of 16AWG and 18AWG conductors in power circuits per NFPA 79 and UL 508A.

#### Table 10 – Sizing Chart for Class CC or J Fuse Protection of 16AWG and 18AWG Conductors in Power Circuits of Industrial Machinery per NFPA 79 and UL 508A

Conductor Size	Max Load Ampacity	Load Type	Max LP-CC Fuse Size	Max LPJ or CUBEFuse Fuse Size	Motor Overload Relay Trip Class
	8	Non-motor	10A	10A	_
16AWG	8	Motor	300% of motor FLA or next standard size*	175% of motor FLA or next standard size*	Class 10
	5.5	Motor	300% of motor FLA or next standard size*	175% of motor FLA or next standard size*	Class 20
	5.6	Non-motor	7A	7A	_
18AWG	5	Motor	300% of motor FLA or next standard size*	175% of motor FLA or next standard size*	Class 10
	3.5	Motor	300% of motor FLA or next standard size*	175% of motor FLA or next standard size*	Class 20

\*Standard size for fuses are 1, 3, 6, 10, 15, 20, 25 and 30. Where the starting current of the motor opens the fuse, the maximum setting can be increased, but not exceed 400% for LP-CC or 225% for LPJ or CUBEFuse

Note: 16AWG and 18AWG conductors are easily damaged due to fault currents. Many overcurrent protective devices are unable to protect these small conductors. However, the Small Wire Working Group of the NFPA 79 technical committee performed tests and evaluated criteria to demonstrate that Class CC or J fuses (including CUBEFuse) are among those able to provide protection. For more information see Cooper Bussmann publication SPD (Selecting Protective Devices). UL issued a Special Service Investigation, *An Investigation of the Use of 16AWG and*  18AWG Conductors for Power Branch Circuits in Industrial Machinery Applications, file number E4273 to verify the test results. The analysis, test program and results can also be viewed in an IEEE paper presented at the 2002 IEEE Industrial and Commercial Power Systems Technical Conference titled, An Investigation of the Use of 16AWG and 18AWG Conductors for Branch Circuits in Industrial Machinery Built to NFPA 79 2002. The report and paper can be found on www.cooperbussmann.com.



### **Global Applications:**

The CCP-Class CC and CCP-10x38 versions have the same dimensions and mounting footprint, therefore making it easier to design for global applications. The CCP-10x38 can be used with an IEC fuse where industrial equipment is shipped to a location that requires IEC rated devices. The CCP-10x38 can also be used with UL Midget fuses where UL Recognized components are allowed. The CCP-Class CC can be used with a Class CC fuse where industrial equipment is shipped to a location requiring UL Listed products.

### **DC** Applications:

The CCP-DC can protect, disconnect and isolate loads, up to 30A for UL applications or 32A for IEC applications at 80Vdc.

### **Remote Indication Accessories:**

Switch Status for the CCP can be monitored via NO+NC Auxiliary Contacts rated 5A/240Vac. The Auxiliary Contact accessory mounts on the right side of the CCP, and mechanically interlocks with the CCP switch handle. The device is a UL 98 Recognized accessory for the CCP only.

Fuse Indication can be monitored remotely via the wired remote fuse indicator. Inputs to the device are 24Vdc power and ground. Output is 30mA/24Vdc. This device mounts to the left side of the CCP with pre-wired spade connections. Two distinct LEDs indicate unit power (green) and open fuse (red). The output signal latches upon fuse opening, and is reset upon replacement of the fuse and actuation of the switch. Minimum circuit voltage required accross the CCP is 100Vac for the remote indication device to operate. The device is a UL 98 Recognized accessory for the CCP only.

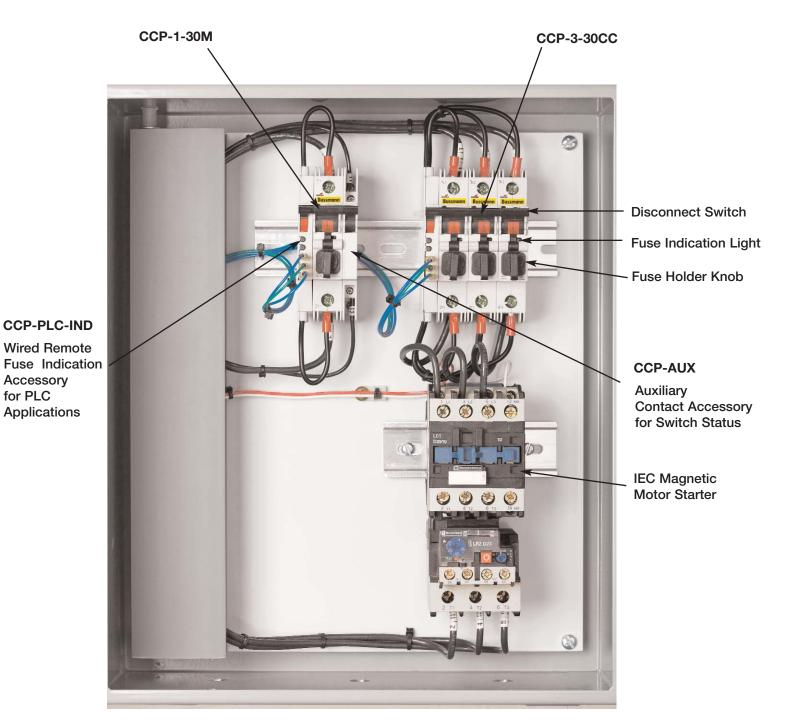
Fuse indication can also be monitored remotely by the Intelligent Circuit Monitor and the Cooper InVision™ Downtime Reduction System. Refer to the Cooper InVision user manual for installation information.

### **Resources:**

For more information on the Cooper Bussmann<sup>®</sup> CCP, visit <u>www.cooperbussmann.com</u>.

**COOPER** Bussmann

### **Example Installation of CCP & Accessories**



for PLC

### Cooper Bussmann: Leading Industry in Downtime Reduction, Workplace Safety & Code Compliance Solutions

### **Customer Assistance**

COODED

Bussmann

#### **Customer Satisfaction Team**

Available to answer questions regarding Cooper Bussmann products & services Monday-Friday, 8:00 a.m. – 4:30 p.m. for all US time zones. Contact:

- Phone: 636-527-3877
- Toll-free fax: 800-544-2570
- E-mail: busscustsat@cooperindustries.com

#### **Emergency and After-Hours Orders**

Next flight out or will call shipment for time-critical needs. Customers pay only standard product price, rush freight charges, & modest emergency service fee. Place these orders through the Customer Satisfaction Team during regular business hours. For after-hours, contact:

• After hours 314-995-1342

C<sup>3</sup> – the Enhanced, Online Cooper Customer Center Provides real time product availability, net pricing, order status & shipment tracking across six Cooper divisions: B-line, Bussmann, Crouse-hinds, Lighting, Power Systems & Wiring Devices. Call 877-995-5955 for log-in assistance. Available at:

• www.cooperc3.com

#### Application Engineering

Technical assistance is available to all customers. Staffed by degreed electrical engineers, this application support is available Monday-Friday, 8:00 a.m. – 5:00 p.m. Central Time. Contact:

• Phone: 636-527-1270

- Fax: 636-527-1607
- E-mail: fusetech@cooperindustries.com
- Live Chat: www.cooperbussmann.com

#### **Online Resources**

Visit www.cooperbussmann.com for the following resources:

- Product search & cross-reference
- Product & technical materials
- Solutions centers for information on topical issues including arc-flash, selective coordination & short-circuit current rating
- Technical tools, like our arc-flash calculator
- Where to purchase Cooper Bussmann product

#### **Services**

Cooper Bussmann Services team provides engineering expertise in electrical system reviews, electrical safety training & component testing for Agency compliance. Contact:

- Phone: 636-207-3294
- E-mail: services@cooperindustries.com

© 2009 Cooper Bussmann St. Louis, MO 63178 636-394-2877 www.cooperbussmann.com



Reorder # 7038 0109 PDF only