1 2 \bigcirc HFW_S-2STAE1LF HFW_S-2STAE1LF HFW_S-2ST_LF HFW_S-2ST_LF HFW_S-2STE1LF HFW_S-2STE1LF HFW_S-2STBE1LF HFW_S-2STBE1LF HFW_S-2STBE1LF 4FW_S-2STAE1LF HFW_S-2STB_LF HFW_S-2STB_LF HFW_S-6ST_LF HFW_S-6STE1LF HFW_S-2STA_LF HFW_S-2STA_LF HFW_S-6STE1LF HFW_S-6STE1LF HFW_S-2STA_ HFW_S-2ST_ HFW_S-6ST_ CAT.No. CONNECTOR USED FOR FPC/FFC WITH 1mm CONTACT SPACING COPING WITH AUTOMATION MOUNTING &SMIT CONNECTOR USED FOR CIC WITH 1mm CONTACT SPACING COPING WITH AUTOMATIC MOUNTING &SMT CAT.NO.TABLE FOR 1mm SPACING SMT CONNECTOR CONNECTOR USED FOR CIC WITH 1mm CONTACT SPACING COPING WITH AUTOMATIC MOUNTING &SMIT CAT.NO.TABLE FOR 1mm SPACING SMI CONNECTOR 1mm SPACING SURFACE MOUNT CIC CONNECTOR CAT. NO. TABLE FOR PLASTIC TAPE PACKAGED 1mm SPACING SMI CONN. PLASTIC TAPE PACKAGED 1mm SPACING SMI CONNECTOR CONNECTOR USED FOR CIC WITH 1mm CONTACT SPACING COPING WITH AUTOMATIC MOUNTING &SMT Α 1mm SPACING SURFACE MOUNT FPC/FFC CONNECTOR CAT. NO. TABLE FOR PLASTIC TAPE PACKAGED 1mm SPACING SMT CONN. 1mm SPACING SURFACE MOUNT FPC/FFC CONNECTOR
CAT. NO. TABLE FOR PLASTIC TAPE PACKAGED 1mm SPACING SMT CONN.
PLASTIC TAPE PACKAGED 1mm SPACING SMT CONNECTOR
RECOMMENDED CABLE 1mm SPACING SURFACE MOUNT FPC/FFC CONNECTOR CAT. NO. TABLE FOR PLASTIC TAPE PACKAGED 1mm SPACING SMT CONN. PLASTIC TAPE PACKAGED 1mm SPACING SMT CONNECTOR RECOMMENDED CABLE RECOMMENDED CABLE PLASTIC TAPE PACKAGED 1mm SPACING SMT CONNECTOR RECOMMENDED CABLE CAT.NO.TABLE FOR 1mm SPACING SMT CONNECTOR CAT.NO.TABLE FOR 1mm SPACING SMT CONNECTOR RECOMMENDED CABLE В В FClconnect.com He Configuration of Ducuments SC-HFWS04 JSA96468 JSA96469 JSA96470 SC-HFWS06 SC-HFWS06 SC-HFWS03 JSA96467 JSA93588 JSA93587 JSA97372 JSA97373 JSA97362 JSA97363 ISA96466 ISA97369 JSA97371 ISA96464 ISA96465 JSA97370 SA97359 JSA97360 JSA96471 ISA93944 ISA97361 ġ Speciffication Connector dwg. Connector dwg. Connector dwg. Connector dwg. Speciffication Speciffication Specification Cable dwg. dwg. Cable dwg. Cable dwg. Cable HFW_S-2STAE11F HFW_S-2STBE1LF HFW_S-2STE1LF HFW_S-6STE1LF С <u>C</u> ₹ N Copyright FCI. surface ₅₈ CODE JP mat'l. code tolerance ISO 406 ISO 1101 product family projection 580F ISO 1302 tolerances unless otherwise date ltr ecn no dr title Α J05-0334 H.T 6/3/'05 mm HFW_S Documents Configuration angles В J06-0435 н.т 10/26/'06 linear (1mm Contact Spacing connector) $\overline{\chi}$ J07-0481 H.T C 2007-9-26

D

index form: A4

sheet

J07-0502

revision

sheet

H.T 2007-10-10

D

<u>dr</u> engr

chr

appd 🅂

PDM: Rev:D

1

STATUS: Released

Product

JSA96472

Customer

dwg no

type

Printed: Jan 24, 2010

sheet 1 of 1 size

Drawing

Α4

Rev D

2

D

Α

В

С

CAT. NO. & DIMENSIONS

Α

С

Copyright FCI.

 $\left(\right)$

D

(NOTE3)	NO. OF CONTACTS	CAT. NO.		IMENSIC	NS (NOTE2)	
(MOILJ)	(n)	OAT. NO.	A ±0.2	B ±0.2	C±0.2	D±0.2	E ±0.2
	4	HFW4S-6STLF	7	5.14	3		
	5	HFW5S-6STLF	8	6.14	4		
	6	HFW6S-6STLF	9	7.14	5		
	7	HFW7S-6STLF	10	8.14	6		
	8	HFW8S-6STLF	11	9.14	7		
	9	HFW9S-6STLF	12	10.14	8	0.35	7.3
	10	HFW10S-6STLF	13	11.14	9	0.35	8.3
	11	HFW11S-6STLF	14	12.14	10	1.35	7.3
	12	HFW12S-6STLF	15	13.14	11	1.35	8.3
	13	HFW13S-6STLF	16	14.14	12	2.35	7.3
	14	HFW14S-6STLF	17	15.14	13	2.35	8.3
	15	HFW15S-6STLF	18	16.14	14	3.35	7.3
	16	HFW16S-6STLF	19	17.14	15	3.35	8.3
	17	HFW17S-6STLF	20	18.14	16	4.35	7.3
	18	HFW18S-6STLF	21	19.14	17	4.35	8.3
	19	HFW19S-6STLF	22	20.14	18	5.35	7.3
	20	HFW20S-6STLF	23	21.14	19	5.35	8.3
	21	HFW21S-6STLF	24	22.14	20	6.35	7.3
	22	HFW22S-6STLF	25	23.14	21	6.35	8.3
	23	HFW23S-6STLF	26	24.14	22	7.35	7.3
	24	HFW24S-6STLF	27	25.14	23	7.35	8.3
	25	HFW25S-6STLF	28	26.14	24	8.35	7.3
	26	HFW26S-6STLF	29	27.14	25	8.35	8.3
	27	HFW27S-6STLF	30	28.14	26	9.35	7.3
	28	HFW28S-6STLF	31	29.14	27	9.35	8.3
	29	HFW29S-6STLF	32	30.14	28	10.35	7.3
	30	HFW30S-6STLF	33	31.14	29	10.35	8.3
*	31	HFW31S-6STLF	34	32.14	30	11.35	7.3
	32	HFW32S-6STLF	35	33.14	31	11.35	8.3
*	33	HFW33S-6STLF	36	34.14	32	12.35	7.3

CAT. NO. HFW (n) S = 6 ST = LF SERIES NO. OF CONTACTS STRAIGHT TYPE FOR CIC -FOR AUTOMATIC MOUNTING (SMT) PACKAGE STYLE

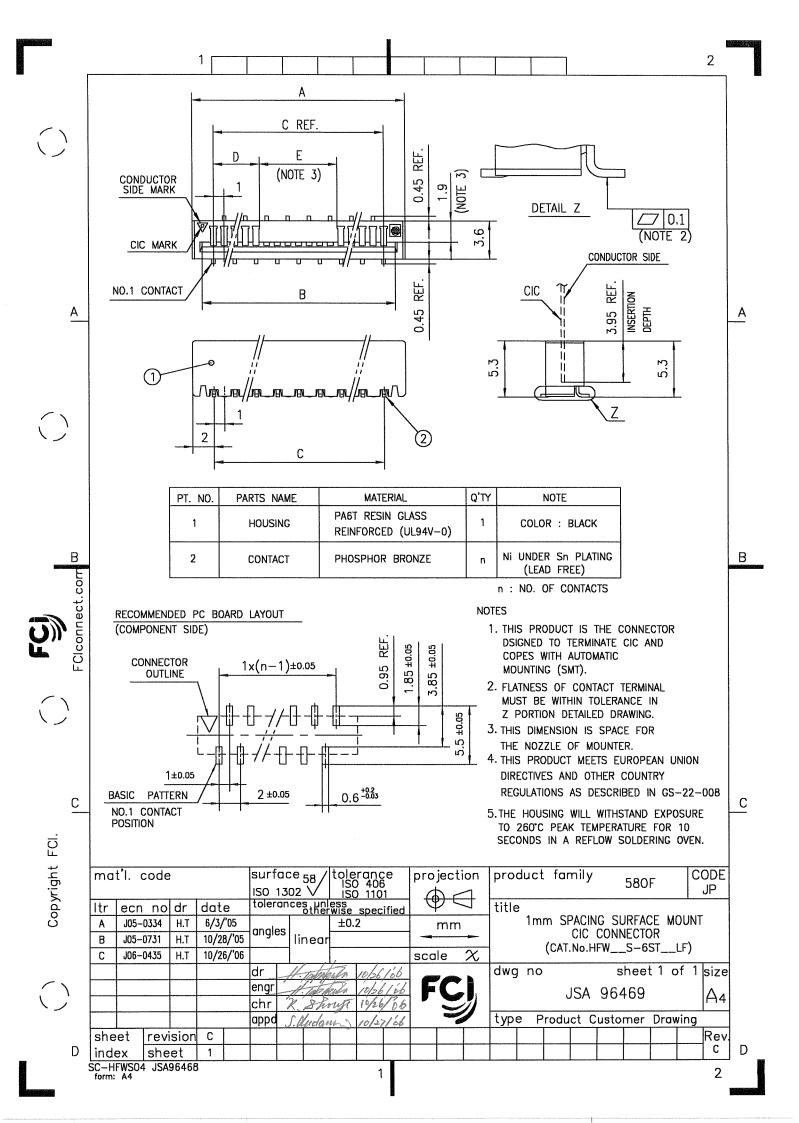
NOTES

LEAD FREE

- 1. THIS PRODUCT IS THE CONNECTOR DSIGNED TO TERMINATE CIC AND COPES WITH AUTOMATIC MOUNTING (SMT).
- 2. SEE PART DRAWINGS FOR DIMENSIONS A~E.
- 3. PLEASE CONSULT US IN CASE OF USING PARTS WITH * MARK.

surface 58 CODE mat'l. code projection product family 580F JP ISO 1302 V tolerances unless otherwise specified ecn no dr title ltr date CAT. NO. TABLE FOR J05-0334 6/3/'05 H.T mm 1mm SPACING SMT CONNECTOR angles 10/26/'06 J06-0435 H.T linear (CAT.No.HFW__S-6ST__LF) scale dwg no sheet 1 of 1 size engr JSA 96468 Α4 chr Product Customer Drawing type appd Rev. sheet revision В index sheet

SC-HFWS04 JSA96469 96470 96471 93944 form: A4



Α

В

С

CAT. NO. & DIMENSIONS

(NOTEA)	NO. OF CONTACTS	CAT. NO.	DIMENS	IONS (N	IOTE3)
(NOTE4)	(n)	(NOTE2)	F±5	G ±0.3	H ±0.1
	4	HFW4S-6STE1LF	28.4	24	
	5	HFW5S-6STE1LF	28.4	24	
	6	HFW6S-6STE1LF	28.4	24	
	7	HFW7S-6STE1LF	28.4	24	
	8	HFW8S-6STE1LF	28.4	24	
	9	HFW9S-6STE1LF	28.4	24	
	10	HFW10S-6STE1LF	28.4	24	
	11	HFW11S-6STE1LF	28.4	24	
	12	HFW12S-6STE1LF	28.4	24	
	13	HFW13S-6STE1LF	28.4	24	—
	14	HFW14S-6STE1LF	36.4	32	28.4
	15	HFW15S-6STE1LF	36.4	32	28.4
	16	HFW16S-6STE1LF	36.4	32	28.4
****	17	HFW17S-6STE1LF	36.4	32	28.4
	18	HFW18S-6STE1LF	48.4	44	40.4
	19	HFW19S-6STE1LF	48.4	44	40.4
	20	HFW20S-6STE1LF	48.4	44	40.4
	21	HFW21S-6STE1LF	48.4	44	40.4
	22	HFW22S-6STE1LF	48.4	44	40.4
	23	HFW23S-6STE1LF	48.4	44	40.4
	24	HFW24S-6STE1LF	48.4	44	40.4
	25	HFW25S-6STE1LF	48.4	44	40.4
	26	HFW26S-6STE1LF	48.4	44	40.4
	27	HFW27S-6STE1LF	48.4	44	40.4
	28	HFW28S-6STE1LF	48.4	44	40.4
	29	HFW29S-6STE1LF	60.4	56	52.4
	30	HFW30S-6STE1LF	60.4	56	52.4
*	31	HFW31S-6STE1LF	60.4	56	52.4
	32	HFW32S-6STE1LF	60.4	56	52.4
*	33	HFW33S-6STE1LF	60.4	56	52.4

CAT. NO. HFW (n) S = 6 ST E1 LF SERIES NO. OF CONTACTS -STRAIGHT TYPE FOR CIC -FOR AUTOMATIC MOUNTING (SMT) PACKAGE STYLE LEAD FREE

NOTES

- 1. THIS PRODUCT IS THE CONNECTOR DSIGNED TO TERMINATE CIC AND COPES WITH AUTOMATIC MOUNTING (SMT).
- 2. THIS CATALOG NO. INDICATES PLASTIC TAPE PACKAGED CONNECTOR.
- 3. SEE PART DRAWINGS FOR DIMENSIONS F~G.
- 4. PLEASE CONSULT US IN CASE OF USING PARTS WITH * MARK.

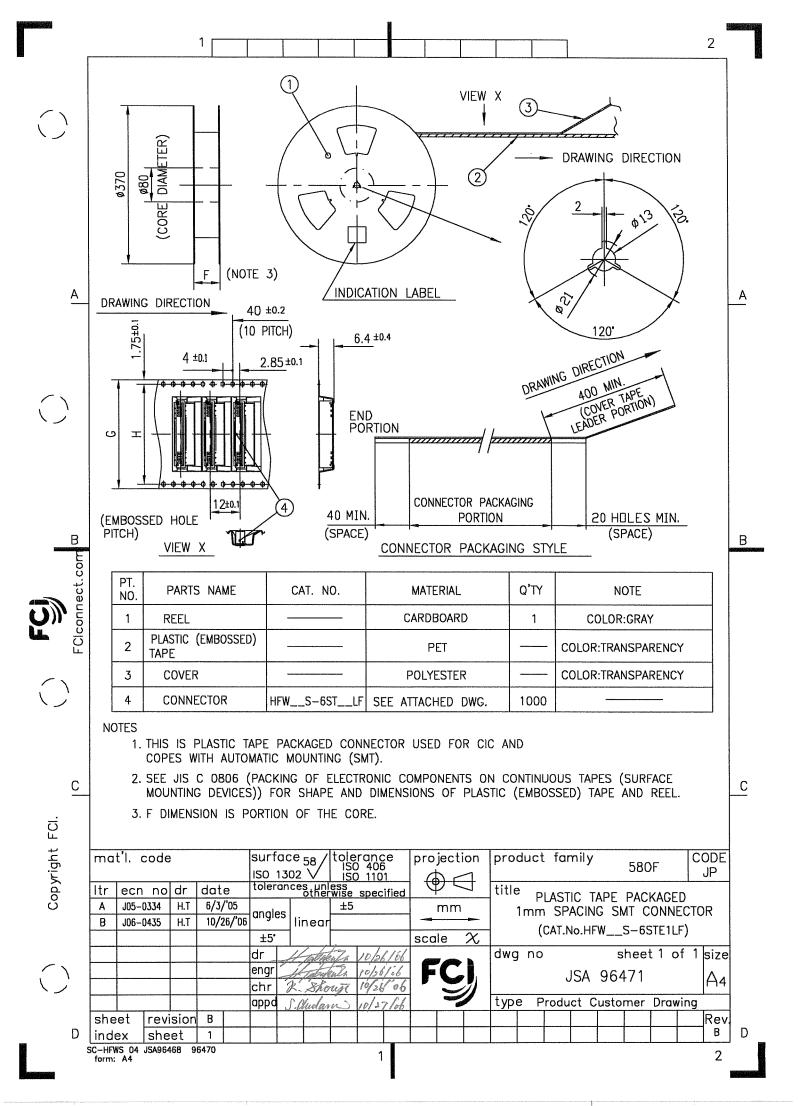
	ma	mat'l. code				surface 58 / tolerance			proj	ection	prod	duct	fam	ıily		580F			ODE	
						ISO 1		ISC	1101								3001			JP
	Itr	ecn	no	dr	date	tolera	nces unless otherwise specified				title									
[Α	J05-03	34	H.T	6/3/'05						nm							LASTI		
	В	J06-04	35	H.T	10/26/'06	angles	linear	1						KAGED 1mm					ONN.	
							Ī.,	,		scal	e X	1	(CAT.	۷o. Æ	#W_	_5-	6STE1	LF)	
						dr	4-7010	france Nati U	10/26/06			dwg	no			5	heet	: 1 o	f 1	size
						engr	-11-Tales	terZa	10/26/66			JSA 96470								۱۸.
						chr	R. Sho	lest	19/24/68	,					JOA	30	4/0	'		A4
ſ						appd	S. Uncla	March.	10/27/60	1		type	e Pr	oduc	t Cu	ıstoı	mer	Draw	ing	
	she	et r	evis	sion	В															Rev.
	inde	ex s	hee	et	1															В
Š	SC-HFW_S 04 JSA9646B 96471 1 2																			

Copyright FCI.

С

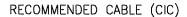
Α

D

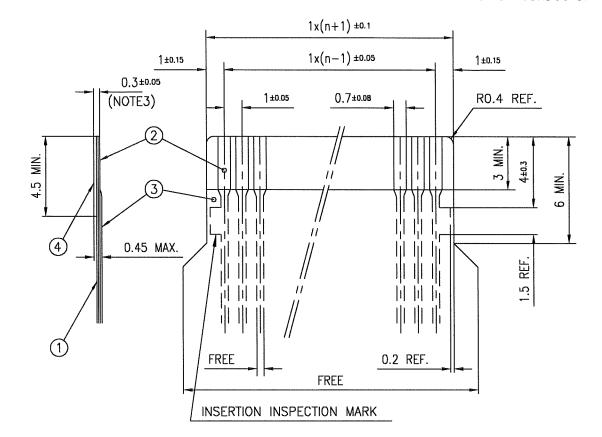




<u>A</u>



n: NO. OF CONDUCTOR



CONTRACT	В
<u>S</u>	FCIconnect.com

()

Α

 \bigcirc

PT. NO.	PARTS NAME	MATERIAL	THICKNE	ISS (µm)
1	BASE FILM	POLYESTER OR EQUAL	75	25
2	CONDUCTOR	CARBON PASTE OVER SILVER PASTE	10	MIN.
3	OVERLAY	POLYIMIDE OR POLYESTER OR EQUAL		
4	SUPPORTING TAPE	POLYESTER OR POLYIMIDE OR EQUAL	188	250

NOTES

- 1. NO BURR AT EACH PORTION.
- 2. NO PEELING IN COMMON USE.
- 3. TOTAL THICKNESS LIMIT OF EACH MATERIAL (INCLUDING ADHESIVE AGENT) IS SPECIFIED.

mat'l. code			surface ₅₈ tolerance ISO 406 ISO 1101				نہ ا	projection			duct	family			580	580F		CODE JP	
Itr ecn no dr date			date	toleran	tolerances unless otherwise specified			₩ < □			title)							
AA	J04-0334	H.T	Oct.13,'04	analar			•		mm				RECOMMENDED CABLE (CAT.No.HFWS-6ST)						
AB	J06-0435	H.T	10/26/'06	angles	linear)		
] ,	,		sca	е	$\overline{\chi}$			(0/1		,,,,,,,,,,,,,,,,,,,,,,,,,,,,,,,,,,,,,,				
				dr	4-10/20	falle.	10/26/06				dwg	, no			sl	heet	1 0	f 1	size
				engr	11-15/16	Eula	10/26/66		S				JSA		93	3944			
				chr /	R. Shor	ujil	10/26/06			<i>7)</i>				03/(333 1 1					A4
				appd	S. Undo	wit	10/27/06				type	e Pr	oduc	t C	ustor	пег	Draw	ing	
she	et rev	isior	AB						Ī										Rev
inde	ex she	et	1													_			AB

form: A4

D

С

Copyright FCI.

С