

MS2203

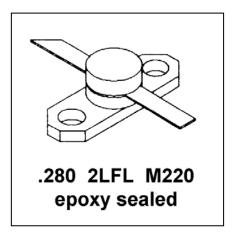
RF & MICROWAVE TRANSISTORS AVIONICS APPLICATIONS

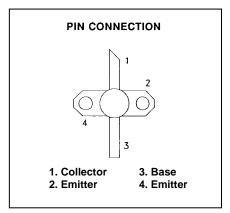
Features

- 1090 MHz
- 18 VOLTS
- P_{OUT} = 0.6 WATTS
- G_P = 10.8 dB MINIMUM
- CLASS A OPERATION
- INFINITE VSWR CAPABILITY @ RATED CONDITIONS
- COMMON EMITTER CONFIGURATION



The MS2203 is a common emitter, silicon NPN, microwave transistor designed for Class A driver applications under DME or IFF pulse conditions. This device is capable of withstanding an infinite load VSWR at any phase angle under rated conditions.





ABSOLUTE MAXIMUM RATINGS (Tcase = 25° C)

Symbol	Parameter	Value	Unit
V _{CE}	Collector-Emitter	20	V
Ic	Collector Current	300	mA
P _D	Total Device Dissipation	5	W
TJ	Junction Temperature	200	°C
T _{stg}	Storage Temperature Range	-65 + 150	°C

Thermal Data

R _{TH(J-C)} Thermal Resistance Junction-case	35	°C/W
-------------------------------------------------------	----	------

Rev A January 2009



MS2203

ELECTRICAL SPECIFICATIONS (Tcase = 25°C) STATIC

Symbol		Test Conditions		Value		V
		rest Conditions	Min.	Тур.	Max.	
BV _{CEO}	I _C = 5.0 mA	$I_B = 0 \text{ mA}$	20			V
BV _{CBO}	I _C = 1.0 mA	I _E = 0 mA	50			V
BV _{EBO}	I _E = 1.0 mA	$I_C = 0 \text{ mA}$	3.5			V
I _{CES}	V _{CE} = 28 V				1.0	mA
h _{FE}	$V_{CE} = 5.0 \text{ V}$	$I_C = 100 \text{ mA}$	15		120	

DYNAMIC

Symbol	Test Conditions	Value		Unit	
	rest conditions	Min.	Тур.	Max.	Offic
P _{OUT}	f = 1025 – 1150 MHz P _{IN} = 50mW	0.6	0.85		W
G _{PE}	f = 1025 – 1150 MHz P _{IN} = 50 mW	10.8	12.3		dB

Conditions: $V_{CE} = 18V$

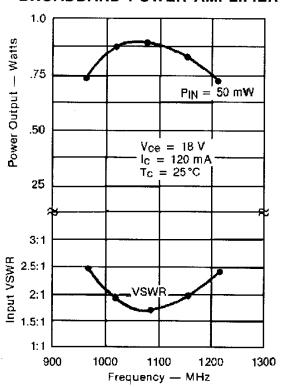
Icq = 120 mA



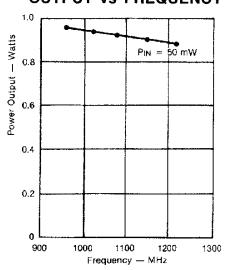


TYPICAL PERFORMANCE

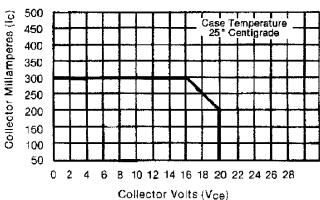
BROADBAND POWER AMPLIFIER



NARROWBAND POWER OUTPUT vs FREQUENCY



MAXIMUM OPERATING AREA for FORWARD BIAS OPERATION

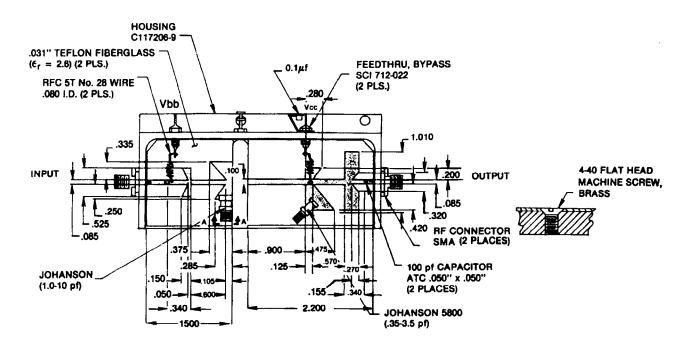




MS2203

TEST CIRCUIT

Ref.: Dwg No. C127297



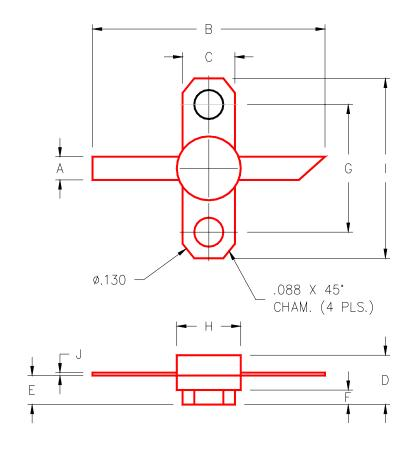
All dimensions are in inches.





PACKAGE MECHANICAL DATA

PACKAGE STYLE M220



	MINIMUM	MAXIMUM		MINIMUM	MAXIMUM
	INCHES/MM	INCHES/MM		INCHES/MM	INCHES/MM
Α	.100/2,54		J	.003/0,08	.006/0,15
В	1.050/26,67				
С	.250/6,35				
D		.210/5,33			
Е	.120/3,05	.130/3,30			
F	.062/1,58				
G	.562/14,28				
Н		.285/7,24			
	.800/20,32				