


Cree® 5mm Round LED C503T-WAN



PRODUCT DESCRIPTION

Round LEDs offer superior light output for excellent readability in sunlight and dependable performance. They provide extremely stable light output over long periods of time.

These lamps are made with an advanced optical grade epoxy offering superior high temperature and high moisture resistance performance in lighting and illumination applications.

FEATURES

- Size (mm): 5
- Color Temperatures(K): Cool White:Min . (4600) / Typical (9000)
- Luminous Intensity (mcd) C503T-WAN (8200-32500)
- Viewing angle: 15 degree
- Lead-Free
- RoHS Compliant

APPLICATIONS

- Torch
- Light Strip
- Channel Letter
- Retail Display Lighting



ABSOLUTE MAXIMUM RATINGS $(T_A = 25^{\circ}C)$

Items	Symbol	Absolute Maximum Rating	Unit
Forward Current	$I_{_{\rm F}}$	25	mA
Peak Forward Current Note	${\rm I}_{\sf FP}$	100	mA
Reverse Voltage	$V_{_{\mathrm{R}}}$	5	V
Power Dissipation	$P_{_{D}}$	100	mW
Operation Temperature	T_{opr}	-40 ~ +95	°C
Storage Temperature	T_{stg}	-40 ~ +100	°C
Lead Soldering Temperature	T_{sol}		C for 3 sec. max. base of the epoxy bulb)

Note: Pulse width ≤ 0.1 msec, duty $\leq 1/10$.

TYPICAL ELECTRICAL & OPTICAL CHARACTERISTICS $(T_A = 25^{\circ}C)$

Characteristics	Symbol	Condition	Unit	Minimum	Typical	Maximum
Forward Voltage	$V_{\scriptscriptstyle F}$	$I_F = 20 \text{ mA}$	V		3.4	4.0
Forward Voltage	V _F	$I_F = 1.0 \mu A$	V	1.7		2.5
Reverse Current	I_R	$V_R = 5 V$	μΑ			100
Luminous Intensity	I_{V}	$I_F = 20 \text{ mA}$	mcd	8200	14000	
Chromaticity	X	$I_F = 20 \text{ mA}$			0.2895	
Coordinates	У	$I_F = 20 \text{ mA}$			0.2905	
50% Power Angle	2θ1⁄2	$I_F = 20 \text{ mA}$	deg		15	



INTENSITY BIN LIMIT ($I_F = 20 \text{ mA}$)

Cool White

Bin Code	Min. (mcd)	Max. (mcd)	
Z0	8200	12000	
A0	12000	16800	
В0	16800	23500	

• Tolerance of measurement of luminous intensity is ±15%

VF BIN LIMIT ($I_F = 20 \text{ mA}$)

Cool White

Bin Code	Min. (V)	Max. (V)
27	2.8	3.0
28	3.0	3.2
29	3.2	3.4
2a	3.4	3.6
2b	3.6	3.8
2c	3.8	4.0

• Tolerance of measurement of VF is ± 0.05 V.



COLOR BIN LIMIT ($I_F = 20 \text{ mA}$)

Bin Code	Sub- bin	x	у
		0.2545	0.2480
		0.2633	0.2410
	Wa	0.2545	0.2245
		0.2450	0.2290
		0.2633	0.2410
	Wb	0.2720	0.2340
	VVD	0.2640	0.2200
W1		0.2545	0.2245
VV I		0.2545	0.2480
	W/o	0.2640	0.2670
	Wc	0.2720	0.2575
		0.2633	0.2410
		0.2633	0.2410
	Wd	0.2720	0.2575
	vvu	0.2800	0.2480
		0.2720	0.2340
		0.2640	0.2670
	We	0.2735	0.2860
	VVC	0.2808	0.2740
		0.2720	0.2575
		0.2720	0.2575
	Wf	0.2808	0.2740
	VVI	0.2880	0.2620
W2		0.2800	0.2480
VV Z		0.2735	0.2860
	Wg	0.2830	0.3050
	wy	0.2895	0.2905
		0.2808	0.2740
		0.2808	0.2740
	Wh	0.2895	0.2905
	VVII	0.2960	0.2760
		0.2880	0.2620

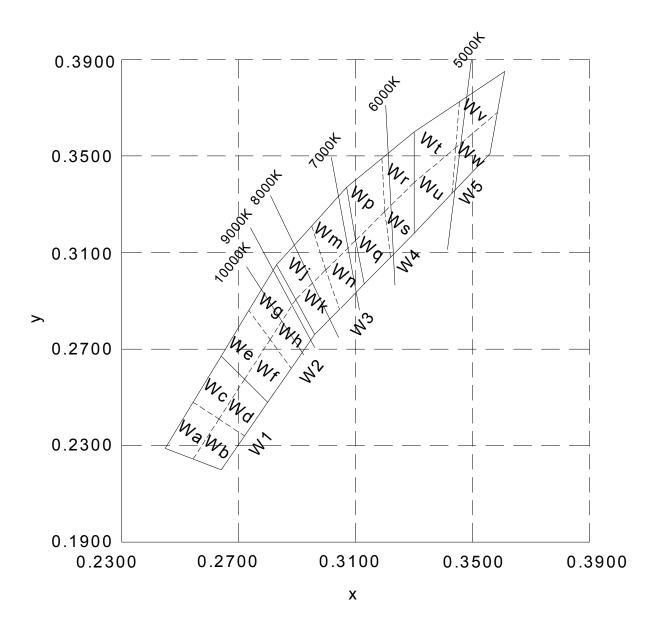
Bin	Sub-		
Code	bin	x	У
		0.2830	0.3050
	\A/:	0.2950	0.3210
	Wj	0.2998	0.3028
		0.2895	0.2905
		0.2895	0.2905
) A/I.	0.2998	0.3028
	Wk	0.3045	0.2865
14/2		0.2960	0.2760
W3		0.2950	0.3210
		0.3070	0.3370
	Wm	0.3100	0.3150
		0.2998	0.3028
		0.2998	0.3028
		0.3100	0.3150
	Wn	0.3130	0.2970
		0.3045	0.2865
		0.3070	0.3370
	\A/m	0.3185	0.3485
	Wp	0.3200	0.3270
		0.3100	0.3150
		0.3100	0.3150
	W/a	0.3200	0.3270
	Wq	0.3215	0.3075
W4		0.3130	0.2970
VV 4		0.3185	0.3485
	14/	0.3300	0.3600
	Wr	0.3300	0.3390
		0.3200	0.3270
		0.3200	0.3270
	We	0.3300	0.3390
	Ws	0.3300	0.3180
		0.3215	0.3075

Bin Code	Sub- bin	x	у
	Wt	0.3300	0.3600
		0.3455	0.3725
		0.3443	0.3535
		0.3300	0.3390
	Wu	0.3300	0.3390
		0.3443	0.3535
		0.3430	0.3345
W5		0.3300	0.3180
VVJ	Wv	0.3455	0.3725
		0.3610	0.3850
		0.3585	0.3680
		0.3443	0.3535
	Ww	0.3443	0.3535
		0.3585	0.3680
		0.3560	0.3510
		0.3430	0.3345

• Tolerance of measurement of the color coordinates is ± 0.01 .



CIE CHROMATICITY DIAGRAM





ORDER CODE TABLE*

Color	Kit Number	Viewing Angle	Luminous Intensity (mcd)		Color Bin Code	
	Color	Kit Nullibei	Viewing Angle	Min.	Max.	Color Bill Code
	Cool White	C503T-WAN-CZ0B0151	15	8200	23500	W1,W2,W3,W4,W5

Notes:

- 1. The above kit numbers represent order codes that include multiple intensity-bin and color-bin codes. Only one intensity-bin code and one color-bin code will be shipped on each bulk. Single intensity-bin code and single color-bin codes will not be orderable.
- 2. Please refer to the "Cree LED Lamp Reliability Test Standards" document for reliability test conditions.
- 3. Please refer to the "Cree LED Lamp Soldering & Handling" document for information about how to use this LED product safely.



GRAPHS

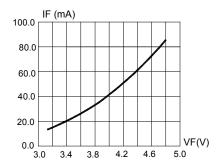


FIG.1 FORWARD CURRENT VS. FORWARD VOLTAGE.

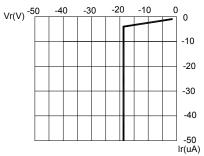
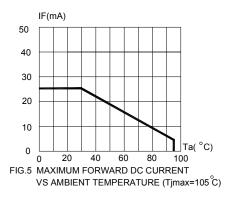


FIG.3 REVERSE CURRENT VS. REVERSE VOLTAGE.



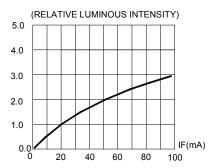


FIG.2 RELATIVE LUMINOUS INTENSITY VS. FORWARD CURRENT

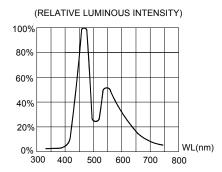
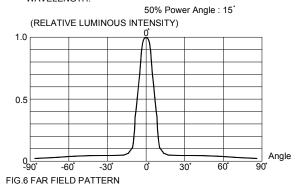


FIG.4 RELATIVE LUMINOUS INTENSITY VS. WAVELENGTH.



The above data are collected from statistical figures that do not necessarily correspond to the actual parameters of each single LED. Hence, these data will be changed without further notice.

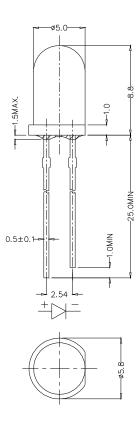


MECHANICAL DIMENSIONS

All dimensions are in mm. Tolerance is ± 0.25 mm unless otherwise noted.

An epoxy meniscus may extend about 1.5 mm down the leads.

Burr around bottom of epoxy may be 0.5 mm max.



NOTES

RoHS Compliance

The levels of environmentally sensitive, persistent biologically toxic (PBT), persistent organic pollutants (POP), or otherwise restricted materials in this product are below the maximum concentration values (also referred to as the threshold limits) permitted for such substances, or are used in an exempted application, in accordance with EU Directive 2002/95/EC on the restriction of the use of certain hazardous substances in electrical and electronic equipment (RoHS), as amended through April 21, 2006.

Vision Advisory Claim

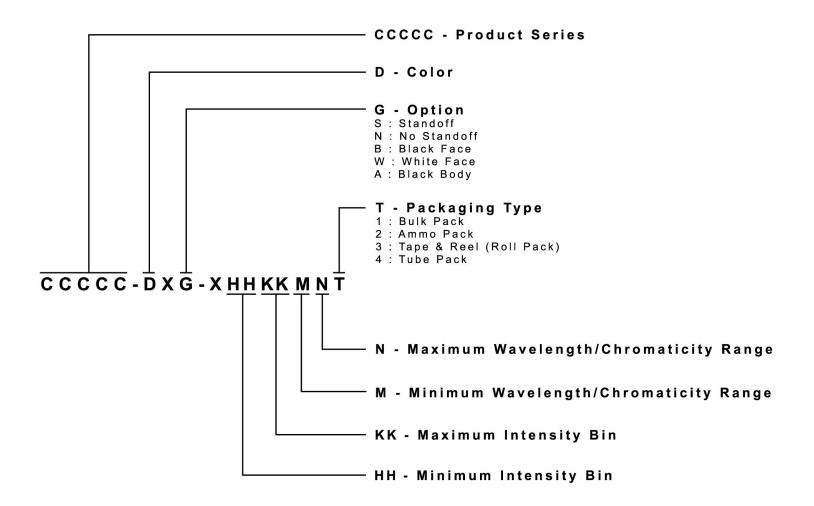
Users should be cautioned not to stare at the light of this LED product. The bright light can damage the eye.



KIT NUMBER SYSTEM

All dimensions in mm.Cree LED lamps are tested and sorted into performance bins. A bin is specified by ranges of color, forward voltage, and brightness. Sorted LEDs are packaged for shipping in various convenient options. Please refer to the "Cree LED Lamp Packaging Standard" document for more information about shipping and packaging options.

Cree LEDs are sold by order codes in combinations of bins called kits. Order codes are configured in the following manner:





PACKAGING

Features:

- The LEDs are packed in cardboard boxes after packaging in normal or anti-electrostatic bags.
- Cardboard boxes will be used to protect the LEDs from mechanical shock during transportation.
- The boxes are not water resistant, and they must be kept away from water and moisture.
- The Bulk Pack types of packaging.
- Max 500 pcs per bag.

