

DATASHEET

1.9mm Round Subminiature " Gull Wing"Lead Infrared LED EAISG2522A1



Features

- Small double-end package
- High reliability
- Low forward voltage
- Good spectral matching to Si photodetector
- Pb free
- The product itself will remain within RoHS compliant version.

Descriptions

EAISG2522A1 is an infrared emitting diode in miniature

SMD package which is molded in a water clear plastic with spherical top view lens. The device is spectrally matched with silicon photodiode and phototransistor.

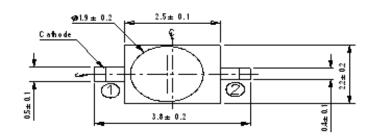
Applications

- PCB mounted infrared sensor
- Infrared emitting for miniature light barrier
- Floppy disk drive
- Optoelectronic switch
- Smoke detector

Device Selection Guide

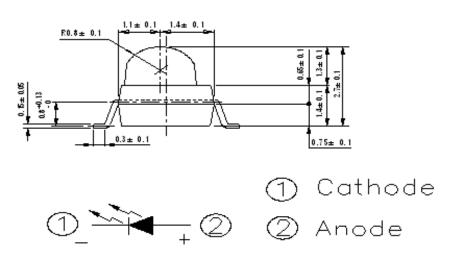
Part Category	Chip Material	Lens Color	
EAISG2522A1	GaAlAs	Water Clear	

Package Dimensions



AMERICAS

EVERI



Notes: 1.All dimensions are in millimeters 2.Tolerances unless dimensions ±0.1mm

Absolute Maximum Ratings (Ta=25°C)

Parameter	Symbol	Rating	Units	
Continuous Forward Current	$I_{\rm F}$	65	mA	
Reverse Voltage	V _R	5	V	
Operating Temperature	T _{opr}	-40 ~ +85	°C	
Storage Temperature	T _{stg}	-40 ~ +85	°C	
Soldering Temperature *1	T _{sol}	260	°C	
Power Dissipation at(or below)	P_d	130	mW	
25°C Free Air Temperature				

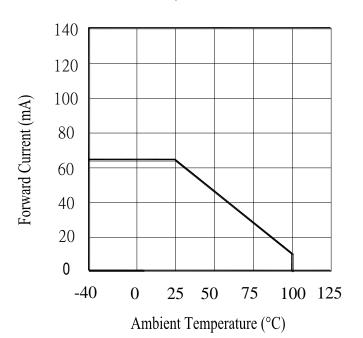
Notes: *1: Soldering time ≤ 5 seconds.

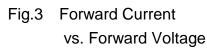
Electro-Optical Characteristics (Ta=25°C)

-						
Parameter	Symbol	Condition	Min.	Typ.	Max.	Units
		I _F =20mA	3.0	5.0		
Radiant Intensity	I _E	$I_{F}\!\!=\!\!100mA$ Pulse Width $\!\leq\!100\mus$,Duty $\!\leq\!1\%$		25		mW /sr
Peak Wavelength	λp	I _F =20mA		940		nm
Spectral Bandwidth	Δλ	I _F =20mA		45		nm
Forward Voltage	V _F	I _F =20mA		1.2	1.5	V
Reverse Current	I _R	V _R =5V			10	μA
View Angle	2 <i>θ</i> 1/2	I _F =20mA		25		deg

Typical Electro-Optical Characteristics Curves

Fig.1 Forward Current vs. Ambient Temperature





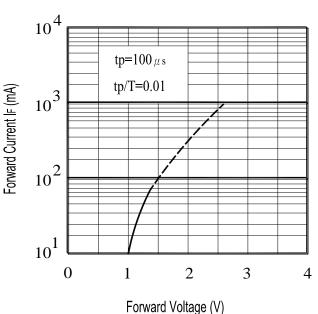


Fig.2 Spectral Distribution

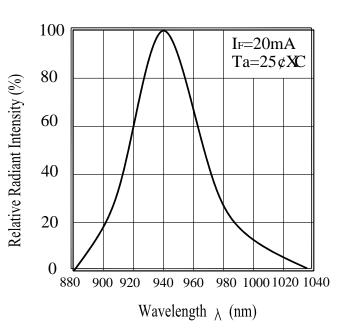
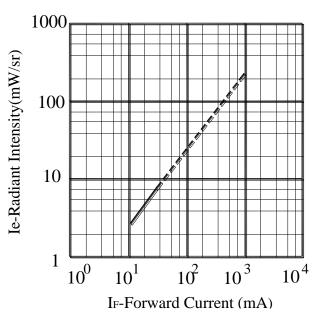


Fig.4 Relative Intensity vs.

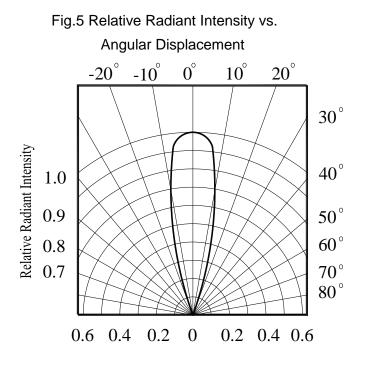
Forward Current



Typical Electro-Optical Characteristics Curves

EVERLIGH

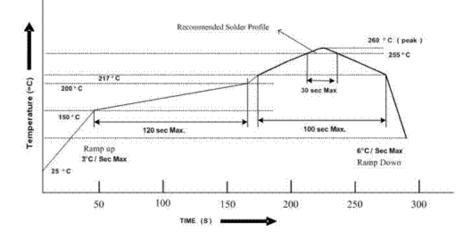
AMERICAS



1. Over-current-proof

Customer must apply resistors for protection, otherwise slight voltage shift will cause big current change (Burn out will happen).

- 2. Storage
 - 2.1 Do not open moisture proof bag before the products are ready to use.
 - 2.2 Before opening the package: The LEDs should be kept at 30 $^\circ\!C$ $\,$ or less and 90%RH or less.
 - 2.3 The LEDs should be used within a year.
 - 2.4 After opening the package, the LEDs should be kept at 30 $^\circ\!C$ or less and 60%RH or less.
 - 2.5 The LEDs should be used within 168 hours (7 days) after opening the package.
 - 2.6 If the moisture absorbent material (silica gel) has faded away or the LEDs have exceeded the storage time, baking treatment should be performed using the following conditions. Baking treatment : 60±5℃ for 48 hours.
- 3. Soldering Condition
- 3.1 Pb-free solder temperature profile



- 3.2 Reflow soldering should not be done more than two times.
- 3.3 When soldering, do not put stress on the LEDs during heating.
- 3.4 After soldering, do not warp the circuit board.

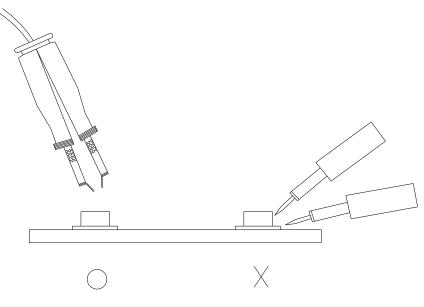
Data Sheet 1.9mm Round Subminiature " Gull Wing"Lead Infrared LED EAISG2522A1

4. Soldering Iron

Each terminal is to go to the tip of soldering iron temperature less than 350° C for 3 seconds within once in less than the soldering iron capacity 25W. Leave two seconds and more intervals, and do soldering of each terminal. Be careful because the damage of the product is often started at the time of the hand solder.

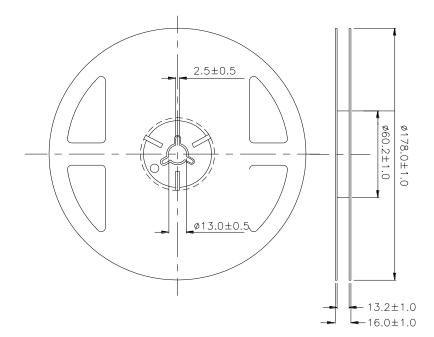
5. Repairing

Repair should not be done after the LEDs have been soldered. When repairing is unavoidable, a double-head soldering iron should be used (as below figure). It should be confirmed beforehand whether the characteristics of the LEDs will or will not be damaged by repairing.



Data Sheet 1.9mm Round Subminiature " Gull Wing"Lead Infrared LED EAISG2522A1

Package Dimensions

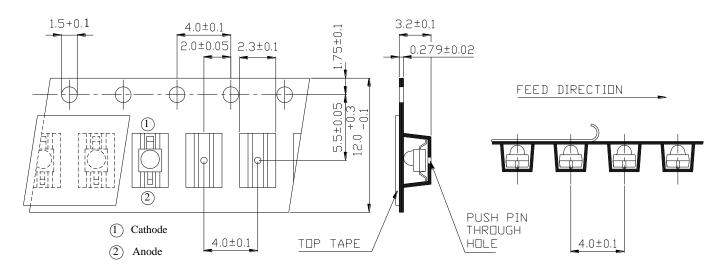


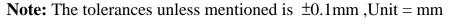
C-

AMERICAS


/ERI

Note: The tolerances unless mentioned is ± 0.1 mm ,Unit = mm **Carrier Tape Dimensions:Loaded quantity 1000 PCS per reel**





Label Form Specification



CPN: Customer's Production Number P/N : Production Number QTY: Packing Quantity CAT: Ranks HUE: Peak Wavelength REF: Reference LOT No: Lot Number

Notes

- 1. Above specification may be changed without notice. Everlight Americas will reserve authority on material change for above specification.
- 2. When using this product, please observe the absolute maximum ratings and the instructions for using outlined in these specification sheets. Everlight Americas assumes no responsibility for any damage resulting from use of the product which does not comply with the absolute maximum ratings and the instructions included in these specification sheets.
- 3. These specification sheets include materials protected under copyright of Everlight Americas corporation. Please don't reproduce or cause anyone to reproduce them without Everlight Americas's consent.

4.