

### **FEATURES**

- Miniature Design and Light Weight
- ±1% Total Error Band
- Available male threads such as : M5x0.8 10-32 UNF M8x1 5/16-24 UNF

### **APPLICATIONS**

- Motor Sport: Oil, Coolant, Fuel, Brake Systems
- Hydraulic/Pneumatic Systems
- Automotive Test Stands
- Military/Aerospace Test Stands

# **EB100**

# High Accuracy Miniature Pressure Transducer

### **SPECIFICATIONS**

- Ranges from 20 to 350 bar (300 to 5,000 psi)
- Unique pressure reference version Absolute
- Operating temperature up to 125 °C (257 °F)
- Combined errors of linearity, hysteresis & repeatability ±0.25%
- 0.5 to 4.5V amplified output

The **EB100** pressure transducer is the smallest design proposed by TE Connectivity from the UltraStable line. It sets a new price / performance standard for demanding commercial and heavy industrial applications where high accuracy, small size and low weight are desirable. This series is suitable for measurement of liquid or gas pressure, including difficult media such as contaminated water, steam, and mildly corrosive fluids.

The **EB100** uses TE's UltraStable technology that provides stability over a wide temperature range and performance previously available only in much higher priced sensors. The UltraStable technology employs a silicon-based strain gage, isolated from the media by an oil-filled capsule and a stainless steel diaphragm. The high stability offers excellent repeatability and minimal hysteresis.

The 100% stainless steel media isolation covers all but the most corrosive environments, offering excellent durability. Custom OEM designs are available including various ports and output options.

On request, Instruction documents can be provided to ease the selection and use of our sensors and provide helpful tips.

## STANDARD RANGES

Rang	es (FS)	Pressure Reference	Pressure Overload	Burst Pressure		
bar	psi	abs. (type3)	(rated pressure)	(rated pressure)		
20	300	•	2 x FS	3 x FS		
35	500	•	2 x FS	3 x FS		
70	1K	•	2 x FS	3 x FS		
100	1.5K	•	2 x FS	3 x FS		
200	3K	•	2 x FS	3 x FS		
350	5K	•	2 x FS	3 x FS		

# PERFORMANCE SPECIFICATIONS (typical values at temperature 23±3°C)

PARAMETERS	VALUES	NOTES		
Combined Non-Linearity, Hysteresis, and Repeatability	±0.25 %FS	1		
Long Term Stability (1 year)	±0.1 %FS			
Total Error Band (TEB over CTR)	±1 %FS	2		
Bandwidth (-3 dB)	120 Hz			
Isolation resistance @50Vdc	50 MΩ			
Compensated Temperature Range (CTR)	-20 to +125 °C (-4 to+257 F)			
Operating Temperature Range (OTR)	-40 to +125 °C (-40 to +257 F)			
Storage Temperature	-40 to +125 °C (-40 to +257 F)			
Vibration (20 to 200Hz)	20 g	3		
Shock (11ms)	50 g	4		
Pressure Cycles (Zero to Full Scale)	1 Million			
Weight (without cable)	15 grams +21 grams per meter of cable			
Ingress Protection	IP66			
Media Compatibility	Fluids compatible with 17-4PH, 316 S.S. and FKM Fluoroelastomer			

### Notes

1. Best fit straight line for all pressure ranges except for 200 bar (3 kpsi) = +/-0.35% and 350 bar (5 kpsi) = +/-0.5%.

2. TEB includes all accuracy errors, thermal errors, span and zero tolerances.

3. Per MIL-STD-810C, Procedure 514.2, Figure 514.2-2, Curve L.

4. 1/2 sine per MIL-STD 202F Method 213B condition A.

### **CE compliance**

IEC 55022 Emissions Class A & B

IEC 61000-4-2 Electrostatic Discharge Immunity (2kV contact/2kV air)

IEC 61000-4-3 EM Field Immunity (3V/m)

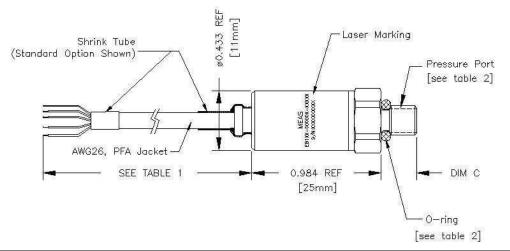
IEC 61000-4-4 Electrical Fast Transient Immunity (0.5kV)

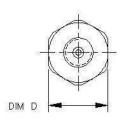
IEC 61000-4-6 Conducted Immunity (3V)

SUPPLY VOLTAGE					
Code Supply voltage Signal					
U	8 to 30 V (current < 5 mA)	0.5 – 4.5 V			

ELECT	ELECTRICAL CONNECTION OPTIONS (table 1)				
Code	Connection				
М	1 metre of shielded cable (PFA)				
Р	5 metres of shielded cable (PFA)				
R	10 metres of shielded cable (PFA)				
S 1 metre of shielded cable (PFA) fully covered by shrink tube model Raychem DR25 or equivalent					

# DIMENSIONS

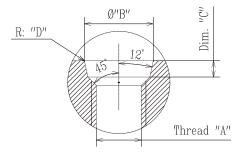




PHYSICAL (table 2)							
Model	Pressure port	Length "C"	Hex."D"	O-ring supplied	Installation torque max		
Ν	M5x0.8	6.6 (.26")	11 (.433")	Ø3.5x1.5 FKM Fluoroelastomer	1 Nm (9 In-Pounds)		
V	10-32 UNF-2A	6.6 (.26")	11 (.433")	Ø3.5x1.5 FKM Fluoroelastomer	1 Nm (9 In-Pounds)		
S	M8X1	7.6 (.30")	11 (.433")	Ø6.07x1.63 FKM Fluoroelastomer	3 Nm (27 In-Pounds)		
Q	5/16-24 UNF-2A	7.6 (.30")	11 (.433")	Ø6.07x1.63 FKM Fluoroelastomer	3 Nm (27 In-Pounds)		
Р	M10x1	8.2 (.32")	13 (.512")	Ø7.65x1.63 FKM Fluoroelastomer	5 Nm (27 In-Pounds)		
Х	3/8-24 UNF-2A	8.2 (.32")	13 (.512")	Ø7.65x1.63 FKM Fluoroelastomer	5 Nm (27 In-Pounds)		

# **INSTALLATION & CONNECTION**

RECOMMENDED PRESSURE FITTING DESIGN <sup>(1)</sup>						
Thread "A"	Dim. "B"	Dim. "C"	Dim. "D"			
M5x0.8 <sup>(2)</sup>	6.35 mm	1.5 mm	0.2 mm			
10-32 UNF <sup>(2)</sup>	0.25"	0.059"	0.008"			
M8x1	9.1 mm	1.9 mm	0.3 mm			
5/16-24 UNF-2A	0.358"	0.074"	0.012"			
M10x1	10.7 mm	1.9 mm	0.3 mm			
3/8-24 UNF-2A	0.421"	0.074"	0.012"			



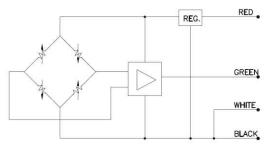
1. Tolerances on dimensions =  $\pm 0.05$  mm (0.002")

This pressure fitting design is only a recommendation but it stays under customer's responsibility.

2. For model M5x0.8 or 10-32 UNF used with pressure higher than 200 bar (3k psi) it is recommended to replace O-ring by bonded ring (ref: MSE05417) and to design the pressure fitting without O-ring chamber.

WIRING: SHIELDED CABLE 4 LEADS AWG26				
RED	+SUPPLY			
GREEN	+OUTPUT			
WHITE	-OUTPUT			
BLACK	-SUPPLY			

The shield is not connected to sensor's body.



## ORDERING INFORMATION

EB1	U	М	-	0000	1	5	-	100B	G
Model	Supply Voltage	Connection Type	-	0000	Calibration Certificate	Pressure Port	-	Pressure Range	Pressure Type
EB1	<b>U</b> = 8 to 30V		-		0 = No calibration certificate 1 = With calibration certificate	S = M8x1       Q = 5/16-24 UNF       N = M5x0.8       V = 10-32 UNF Male       P = M10x1 Male       X = 3/8-24 UNF Male	-	300P 020 500P 033 01KP 070 1K5P 100 03KP 200 05KP 350	iB IB IB

The **psi** range models are only supplied with imperial thread design.

The bar range models are only supplied with metric thread design.

### **NORTH AMERICA**

Measurement Specialties, Inc., a TE Connectivity company 45738 Northport Loop West Fremont, CA 94538 Tel: +1 800 767 1888 Fax: +1 510 498 1578 customercare.fmt@te.com

### EUROPE

MEAS France SAS, a TE Connectivity company 4 Rue Gaye Marie 31027 Toulouse, France Tel: +33 (5) 822 822 00 Fax: +33 (5) 820 821 51 customercare.tlse@te.com

#### ASIA

Measurement Specialties (China) Ltd., a TE Connectivity company No. 26 Langshan Road Shenzhen High-Tech Park (North) Nanshan District, Shenzhen, 518057 China Tel: +86 755 3330 5088 Fax: +86 755 3330 5099 customercare.shzn@te.com

### TE.com/sensorsolutions

Measurement Specialties, Inc., a TE Connectivity company.

Measurement Specialties, TE Connectivity, TE Connectivity (logo) and EVERY CONNECTION COUNTS are trademarks. All other logos, products and/or company names referred to herein might be trademarks of their respective owners.

The information given herein, including drawings, illustrations and schematics which are intended for illustration purposes only, is believed to be reliable. However, TE Connectivity makes no warranties as to its accuracy or completeness and disclaims any liability in connection with its use. TE Connectivity's obligations shall only be as set forth in TE Connectivity's Standard Terms and Conditions of Sale for this product and in no case will TE Connectivity be liable for any incidental, indirect or consequential damages arising out of the sale, resale, use or misuse of the product. Users of TE Connectivity products should make their own evaluation to determine the suitability of each such product for the specific application.

© 2015 TE Connectivity Ltd. family of companies All Rights Reserved.