

**Green Products** 

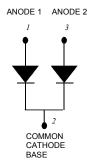
#### MBR3060WT SCHOTTKY RECTIFIER

### **Applications:**

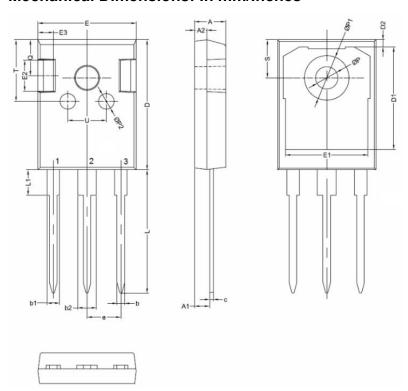
- Switching power supply
- Converters
- Free-Wheeling diodes
- Reverse battery protection
- Center tap configuration

#### Features:

- 150°C T<sub>J</sub> operation
- Center tap TO-247AD package
- Low forward voltage drop
- High purity, high temperature epoxy encapsulation for enhanced mechanical strength and moisture resistance
- High frequency operation
- Guard ring for enhanced ruggedness and long term reliability
- This is a Pb Free Device
- All SMC parts are traceable to the wafer lot
- Additional testing can be offered upon request



#### Mechanical Dimensions: In mm/Inches



SYMBOL	MIN.	IYP.	MAX.
Α	4.80	5.00	5.20
A1	2.21	2.41	2.61
A2	1.90	2.00	2.10
b	1.10	1.20	1.35
b1		2.00	
b2		3.00	
С	0.55	0.60	0.75
D D1	20.80	21.00	21.20
D1		16.55	
D2 E		1.20	
Е	15.60	15.80	16.00
E1		13.30	
E2		5.00	
E3		2.50	
е		5.44	
e L L1	19.42	19.92	20.42
<u>L1</u>		4.13	
P P1	3.50	3.60	3.70
P1			7.40
P2		2.50	
P2 Q S T		5.80	
S	6.05	6.15	6.25
		10.00	
U		6.20	

RAINI

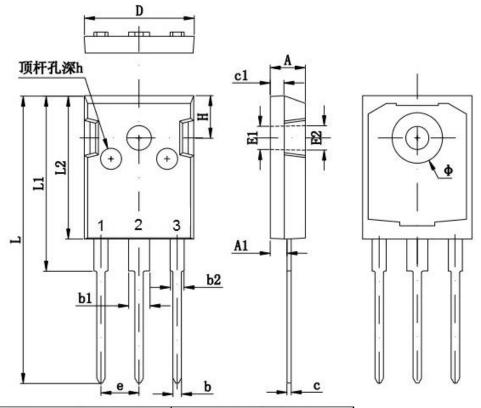
CVMDOL

### **OPTION 1(HD)**

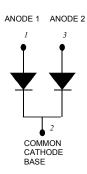
- China Germany Korea Singapore United States
  - http://www.smc-diodes.com sales@ smc-diodes.com •



#### Green Products



Cumbal	Dimensions	In Millimeters	Dimensions In Inches	
Symbol	Min	Max	Min	Max
Α	4.850	5.150	0.191	0.200
A1	2.200	2.600	0.087	0.102
b	1.000	1.400	0.039	0.055
b1	2.800	3.200	0.110	0.126
b2	1.800	2.200	0.071	0.087
С	0.500	0.700	0.020	0.028
c1	1.900	2.100	0.075	0.083
D	15.450	15.750	0.608	0.620
E1	3.500 REF		0.138 REF	
E2	3.600 REF		0.142	REF
L	40.900	41.300	1.610	1.626
L1	24.800	25.100	0.976	0.988
L2	20.300	20.600	0.799	0.811
Ф	7.100	7.300	0.280	0.287
е	5.450 TYP		0.215	TYP
Н	5.980 REF		0.235	REF
h	0.000	0.300	0.000	0.012

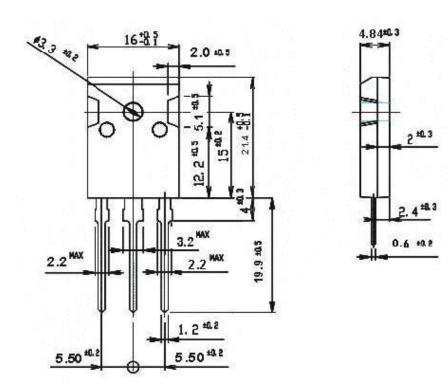


## **OPTION 2(CJ)**

- China Germany Korea Singapore United States http://www.smc-diodes.com sales@ smc-diodes.com



Green Products




**OPTION 3(SR)** 

**TO-247AD** 



**Green Products** 

#### **Marking Diagram:**



Where XXXXX is YYWWL

MBR = Device Type

30 = Forward Current (30A) 60 = Reverse Voltage (60V)

WT = Configuration

SSG = SSG YY = Year WW = Week L = Lot Number

Cautions: Molding resin

Epoxy resin UL:94V-0

### **Ordering Information:**

Device	Package	Shipping		
MBR3060WT	TO-247AD (Pb-Free)	25pcs/ tube		

For information on tape and reel specifications, including part orientation and tape sizes, please refer to our Tape and Reel Packaging Specification.

### **Maximum Ratings:**

Characteristics	Symbol	Condition	Max.	Units
Peak Repetitive Reverse Voltage Working Peak Reverse Voltage DC Blocking Voltage	V <sub>RRM</sub> V <sub>RWM</sub> V <sub>R</sub>	-	60	V
Average Rectified Forward Current	I <sub>F(AV)</sub>	50% duty cycle @T <sub>C</sub> = 95°C, rectangular wave form	30	А
Peak One Cycle Non-Repetitive Surge Current (per leg)	I <sub>FSM</sub>	8.3 ms, half Sine pulse	200	А

<sup>•</sup> http://www.smc-diodes.com - sales@ smc-diodes.com •



Green Products

#### **Electrical Characteristics:**

Characteristics	Symbol	Condition	Тур.	Max.	Units
Forward Voltage Drop	$V_{F1}$	@ 15A, Pulse, T <sub>J</sub> = 25 °C	0.68	0.77	V
(per leg) *	$V_{F2}$	@ 15A, Pulse, T <sub>J</sub> = 125 °C	0.65	0.67	V
Reverse Current	I <sub>R1</sub>	@V <sub>R</sub> = rated V <sub>R</sub> Pulse	0.012	5.0	mA
(per leg) *		T <sub>J</sub> = 25 °C			
	I <sub>R2</sub>	$@V_R = rated V_R$ , Pulse	0.9	100	mA
		T <sub>J</sub> = 125 °C			
Junction Capacitance	Ст	@V <sub>R</sub> = 5V, T <sub>C</sub> = 25 °C	300	700	pF
(per leg)		f <sub>SIG</sub> = 1MHz			
Voltage Rate of Change	dv/dt	-	-	10,000	V/μs

<sup>\*</sup> Pulse Width < 300 µs, Duty Cycle <2%

### **Thermal-Mechanical Specifications:**

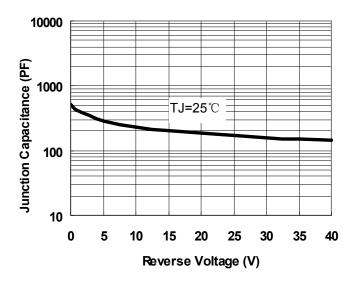
Characteristics	Symbol	Condition	Specification	Units
Junction Temperature	TJ	-	-55 to +150	°C
Storage Temperature	T <sub>stg</sub>	-	-55 to +150	°C
Typical Thermal Resistance Junction to Case	R <sub>θ</sub> JC	DC operation	3.0	°C/W
Typical Thermal Resistance, Case to Heat Sink	R <sub>θ</sub> JA	DC operation	60	°C/W
Approximate Weight	wt	-	6.7	g
Case Style		TO-247AD		

<sup>•</sup> China - Germany - Korea - Singapore - United States •

<sup>•</sup> http://www.smc-diodes.com - sales@ smc-diodes.com •



**Green Products** 



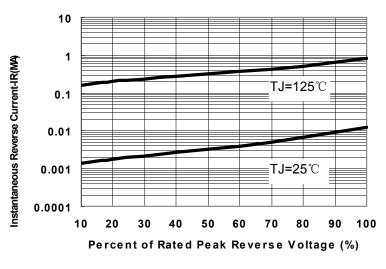


Fig.1-Typical Junction Capacitance

Fig.2-Typical Reverse Characteristics

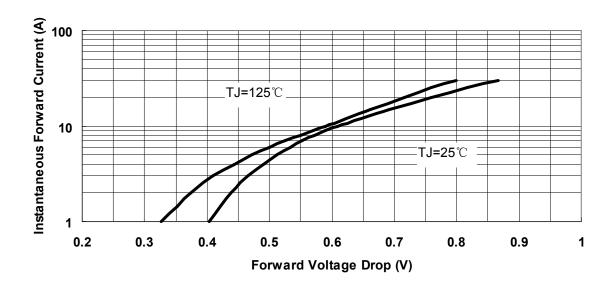


Fig.3-Typical Instantaneous Forward Voltage Characteristics

<sup>•</sup> China - Germany - Korea - Singapore - United States •

<sup>•</sup> http://www.smc-diodes.com - sales@ smc-diodes.com •

#### **MBR3060WT**



# Technical Data Data Sheet N0739, Rev. -

#### **Green Products**

#### DISCLAIMER:

- 1- The information given herein, including the specifications and dimensions, is subject to change without prior notice to improve product characteristics. Before ordering, purchasers are advised to contact the SMC Sangdest Microelectronics (Nanjing) Co., Ltd sales department for the latest version of the datasheet(s).
- 2- In cases where extremely high reliability is required (such as use in nuclear power control, aerospace and aviation, traffic equipment, medical equipment, and safety equipment), safety should be ensured by using semiconductor devices that feature assured safety or by means of users' fail-safe precautions or other arrangement.
- 3- In no event shall SMC Sangdest Microelectronics (Nanjing) Co., Ltd be liable for any damages that may result from an accident or any other cause during operation of the user's units according to the datasheet(s). SMC Sangdest Microelectronics (Nanjing) Co., Ltd assumes no responsibility for any intellectual property claims or any other problems that may result from applications of information, products or circuits described in the datasheets.
- 4- In no event shall SMC Sangdest Microelectronics (Nanjing) Co., Ltd be liable for any failure in a semiconductor device or any secondary damage resulting from use at a value exceeding the absolute maximum rating.
- 5- No license is granted by the datasheet(s) under any patents or other rights of any third party or SMC Sangdest Microelectronics (Nanjing) Co., Ltd.
- 6- The datasheet(s) may not be reproduced or duplicated, in any form, in whole or part, without the expressed written permission of SMC Sangdest Microelectronics (Nanjing) Co., Ltd.
- 7- The products (technologies) described in the datasheet(s) are not to be provided to any party whose purpose in their application will hinder maintenance of international peace and safety nor are they to be applied to that purpose by their direct purchasers or any third party. When exporting these products (technologies), the necessary procedures are to be taken in accordance with related laws and regulations..