Features

- 1:1 Input Range
- Efficiency up to 80%

3kVDC and 4kVDC Isolation Option

Unregulated Converters

- Approved for Medical Applications
 -40°C to +100°C Operating Temperature Range
- Continuous Short Circuit Protection

Selection Guide

Part	Isolation	Input	Output	Output		Capacitive
Number	Voltage	Voltage	Voltage	Current	Efficiency	Load
SMD	(kV)	(VDC)	(VDC)	(mA)	(typ.)	(max.)
RAM-0505S*	3	5	5	200	78%	1000µF
RAM-1205S*	3	12	5	200	80%	1000µF
RAM-2405S*	3	24	5	200	80%	1000µF

* add Suffix "/H" for Isolation 4kVDC/1min. e.g. RAM-0505S/H

* add Suffix "-R" for tape&reel packing e.g. RAM-1205S-R or RAM-2405S/H-R

Specifications (measured at $T_A = 25^{\circ}$ C, nominal input voltage and rated output current unless otherwise specified) Input Voltage Range $\pm 10\%$ **Output Voltage Accuracy** -1% typ., ±5% max. Line Voltage Regulation (low line to high line at max. load) 1.2% typ., 1.5% max. Load Voltage Regulation (10% to 100% full load) 10% typ., 15% max. Output Ripple and Noise (20MHz BW limited) 50mVp-p typ., 100mVp-p max. Operating Frequency (Vin=nominal input) 20kHz min. / 50kHz typ. / 90kHz max. Efficiency see Selection Guide Minimum Load = 0%Specifications valid for 10% minimum load only Isolation Voltage (tested for 1 second) 3750 VDC (rated for 1 minute**) 3000 VDC 5000 VDC **Isolation Voltage** H-Suffix (tested for 1 second) H-Suffix (rated for 1 minute**) 4000 VDC Isolation Capacitance 4pF typ., 10pF max. Isolation Resistance (Viso=500V) $15G\Omega$ min. Short-Circuit Protection continuous -40°C to +100°C **Operating Temperature Range** Storage Temperature -55°C to +125°C Reflow Temperature **RoHS** compliant 245°C (30 sec.). Peak 255°C (5sec.) max. Vapor Phase Process (for more details see Application Notes) 230°C (90 sec.) max. **Relative Humidity** 95% RH Package Weight 1.3g Packing Quantity All Types 27 pcs per Tube All Types 500 pcs per Reel MTBF (+25°C) using MIL-HDBK 217F 4780 x 103 hours Detailed Information see Application Notes chapter "MTBF" MTBF (+85°C) using MIL-HDBK 217F 1310 x 10³ hours Certifications **EN Medical Safety** Report: MDD1112018 + RM1112018 IEC/EN 60601-1 3rd Edition Medical Report + ISO14971 Risk Assessment EN General Safety Report: SPCLVD1112018 EN60950-1, 2nd Edition

**Any data referred to in this datasheet are of indicative nature and based on our practical experience only. For further details, please refer to our Application Notes.

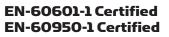


RECOM

1 Watt SMD Single Output



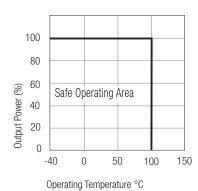




RAM

Derating-Graph

(Ambient Temperature)



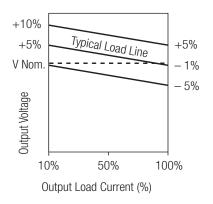
Refer to Application Notes

ECONOLINE DC/DC-Converter

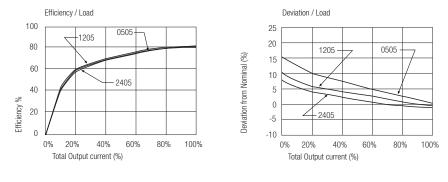
RAM Series

Typical Characteristics

Tolerance Envelope



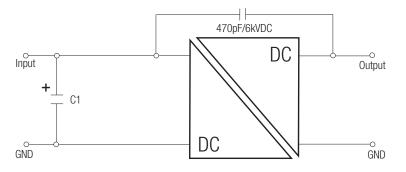
RAM-xx05S



Notes

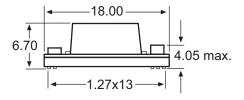
Note 1: Maximum capacitive load is defined as the capacitive load tha will allow start up in under 1 second without damage to the converter

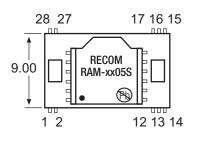
EMC Filtering - Suggestion for EN55022 Class B



Input	Inductance/		
Voltage	Capacitance (C1)		
5V	10µF		
12V	4.7µF		
24V	22µF		

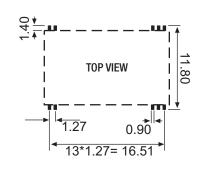
Package Style and Pinning





•	8.70
7	
	—10.65 —

Recommended Footprint Details



Pin #	Function	
1	+Vin	
2	-Vin	
12	-Vout	
13	+Vout	
14~17	NC	
27,28	NC	

The product information and specifications are subject to change without prior notice. RECOM products are not authorized for use in safety-critical applications (such as life support) without RECOM's explicit written consent. A safety-critical application is defined as an application where a failure of a RECOM product may reasonably be expected to endanger or cause loss of life, inflict bodily harm or damage property. The buyer shall indemnify and hold harmless RECOM, is affiliated companies and its representatives against any damage claims in connection with the unauthorized use of RECOM products in such safety-critical applications.