



86Compensated

SPECIFICATIONS

- 316L SS Pressure Sensor
- Small Profile
- 0 100mV Output
- Absolute and Gage
- Temperature Compensated

The 86 compensated is a small profile, media compatible, piezoresistive silicon pressure sensor packaged in a 316L stainless steel housing. The 86 compensated is designed for o-ring mounting and OEM applications where compatibility with corrosive media is required.

The sensing package utilizes silicon oil to transfer pressure from the 316L stainless steel diaphragm to the sensing element. A ceramic substrate is attached to the package that contains laser-trimmed resistors for temperature compensation and offset correction. An additional laser trimmed resistor is included which can be used to adjust an external differential amplifier and provide span interchangeability to within $\pm 1\%$.

Please refer to the 86 uncompensated and constant voltage datasheets for more information on different features of the 86.

FEATURES

- O-Ring Mount
- -40°C to +125°C Operating Temperature Range
- ±0.2% Pressure Non Linearity
- 1.0% Interchangeable Span (provided by gain set resistor)
- Solid State Reliability

APPLICATIONS

- Medical Instruments
- Process Control
- Fresh & Waste Water Measurements
- Partial Vacuum Gas Measurement
- Pressure Transmitters
- Tank Level Systems (RV & Industrial)

STANDARD RANGES

Range	psig	psia
0 to 5	•	•
0 to 15	•	•
0 to 30	•	•
0 to 50	•	•
0 to 100	•	•
0 to 300	•	•
0 to 500	•	•

PERFORMANCE SPECIFICATIONS

Supply Current: 1.5mA

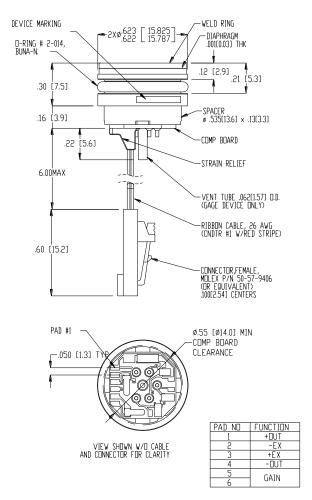
Ambient Temperature: 25°C (unless otherwise specified)

DADAMETERS	005PSI			≥015PSI				NOTEO	
PARAMETERS	MIN	TYP	MAX	MIN	TYP	MAX	UNITS	NOTES	
Span	50	100	150	75	100	150	mV	1	
Zero Pressure Output	-2.0	0	2.0	-1.0	0	1.0	mV	2	
Pressure Non Linearity	-0.2		0.2	-0.1		0.1	%Span	3	
Pressure Hysteresis	-0.10	±0.02	0.10	-0.05	±0.02	0.05	%Span		
Repeatability		±0.02			±0.02		%Span		
Input Resistance	2.5K	5.0K	6.5K	2.0K	3.5K	5.8K	Ω		
Output Resistance	4.0K		7.0K	4.0K		6.0K	Ω		
Temperature Error – Span	-1.0		1.0	-0.75		0.75	%Span	4	
Temperature Error – Offset	-1.5		1.5	-0.50		0.50	%Span	4, 5	
Thermal Hysteresis – Span	-0.25	±0.05	0.25	-0.25	±0.05	0.25	%Span	4	
Thermal Hysteresis – Offset	-0.25	±0.05	0.25	-0.25	±0.05	0.25	%Span	4	
Long Term Stability – Span		±0.10			±0.10		%Span/Year		
Long Term Stability - Offset		±0.25			±0.10		%Span/Year		
Supply Current	0.5	1.5	2.0	0.5	1.5	2.0	mA	6	
Output Load Resistance	5M			5M			Ω	7	
Insulation Resistance (50Vdc)	50M			50M			Ω	8	
Output Noise (10Hz to 1KHz)		1.0			1.0		uV p-p		
Response Time (10% to 90%)		0.1			0.1		ms		
Pressure Overload			3X			3X	Rated		
Pressure Burst			4X			4X	Rated	9	
Compensated Temperature	0		50	-20		+85	°C		
Operating Temperature	-20		+70	-40		+125	ōC	10	
Storage Temperature	-50		+125	-50		+125	ōC	10	
Media – Pressure Port	Liquids and Gases compatible with 316/316L Stainless Steel								
Media – Reference Port	ence Port Compatible with Silicon, Pyrex, Gold, Fluorosilicone Rubber, and 316/316L Stainless Steel								

Notes

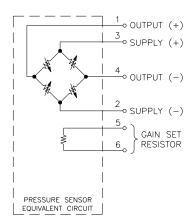
- 1. For amplified output circuits, $3.012V \pm 1\%$ interchangeability with gain set resistor. See application schematic.
- 2. Measured at vacuum for absolute (A) and at ambient for gage (G).
- Best fit straight line.
- 4. Over the compensated temperature range with respect to 25°C.
- 5. 15-psi range sensors have a temperature error of °0.75% (max) of zero from -20°C to +85°C.
- 6. Guarantees output/input ratiometricity.
- 7. Load resistance to reduce measurement errors due to output loading.
- 8. Between case and sensing element.
- 9. The maximum pressure that can be applied to a transducer without rupture of either the sensing element or transducer.
- 10. Maximum temperature range for product with standard cable and connector is -20°C to +105°C.

DIMENSIONS

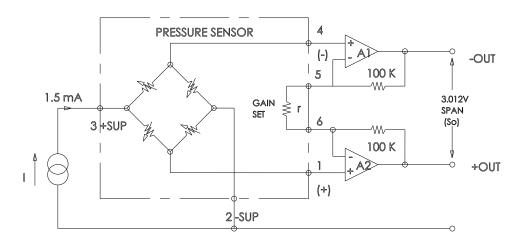


DIMENSIONS ARE IN INCHES [mm]

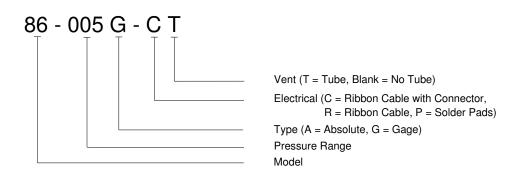
CONNECTIONS



APPLICATION SCHEMATIC



ORDERING INFORMATION



NORTH AMERICA

Measurement Specialties, Inc., a TE Connectivity Company 45738 Northport Loop West Fremont, CA 94538 Tel: 1-800-767-1888 Fax: 1-510-498-1578

Sales: pfg.cs.amer@meas-spec.com

EUROPE

Measurement Specialties (Europe), Ltd., a TE Connectivity Company 26 Rue des Dames 78340 Les Clayes-sous-Bois, France Tel: +33 (0) 130 79 33 00

Fax: +33 (0) 134 81 03 59 Sales: pfg.cs.emea@meas-spec.com

ASIA

Measurement Specialties (China), Ltd., a TE Connectivity Company No. 26 Langshan Road Shenzhen High-Tech Park (North) Nanshan District, Shenzhen 518057 China

Tel: +86 755 3330 5088 Fax: +86 755 3330 5099

Sales: pfg.cs.asia@meas-spec.com

TE.com/sensorsolutions

Measurement Specialties, Inc., a TE Connectivity company.

Measurement Specialties, TE Connectivity, TE Connectivity (logo) and EVERY CONNECTION COUNTS are trademarks. All other logos, products and/or company names referred to herein might be trademarks of their respective owners.

The information given herein, including drawings, illustrations and schematics which are intended for illustration purposes only, is believed to be reliable. However, TE Connectivity makes no warranties as to its accuracy or completeness and disclaims any liability in connection with its use. TE Connectivity's obligations shall only be as set forth in TE Connectivity's Standard Terms and Conditions of Sale for this product and in no case will TE Connectivity be liable for any incidental, indirect or consequential damages arising out of the sale, resale, use or misuse of the product. Users of TE Connectivity products should make their own evaluation to determine the suitability of each such product for the specific application.

© 2015 TE Connectivity Ltd. family of companies All Rights Reserved.