Features

Regulated

Converters

- Universal Input 90-264VAC
- Efficiency Up To 86%
- Short Circuit And Over Voltage/Current Protected
- UL/EN60950 Certified, CE Marked
- RECOM Connector Set Available



RAC35-G/OF

35 Watt 4" x 2"



Open Frame











UL60950 Certified CAN/CSA C22.2 N.60950-1-07 Certified EN60950-1 Certified EN55022/55024 compliant

Description

The RAC35-xxG/OF series are low cost, 4"x2" AC/DC power supplies with universal input (90-264VAC) and fully protected and isolated DC outputs in the range of 5V up to 48V. The converters are offered in open frame (/OF) version. The outputs are trimmable to compensate for cable losses and are short circuit and overload protected. The converters work over a wide temperature range of -25°C to +65°C (with derating), are UL60950, EN60950 and CE certified and comply with Class B EMC limits. The RAC35-G series come with a three year warranty.

Selection Guide				
Part Number	Input Voltage Range [VAC]	Output Voltage [VDC]	max. Output Current [mA]	typ. Efficiency ⁽¹⁾ [%]
RAC35-05SG/OF	90-264	5	6000	78
RAC35-12SG/OF	90-264	12	3000	81
RAC35-24SG/OF	90-264	24	1500	83
RAC35-48SG/OF	90-264	48	750	86

Notes:

RASIC CHARACTERISTICS

Note1: Typ. efficiency is tested @ 230VAC and full load.

Specifications (measured @ ta = 25°C, nominal input voltage, full load otherwise noted)

Parameter	Condition	Min.	Тур.	Max.
Output Power				36W
Input Voltage Range		90VAC	230VAC	264VAC
Input Current	115VAC 230VAC			1A 0.6A
Inrush Current	cold start, 115VAC cold start, 230VAC			23A 45A
No Load Power Consumption	230VAC		0.5W	
Input Frequency Range		47Hz		63Hz
Output Voltage Trimming	5Vout 12Vout 24Vout 48Vout	4.75VDC 11.4VDC 22.8VDC 45.6VDC	5VDC 12VDC 24VDC 48VDC	5.5VDC 13.2VDC 26.4VDC 52.8VDC
Minimum Load		0%		
Power Factor	115VAC 230VAC		0.6 0.5	
Start-up Time	115VAC 230VAC			2s 1s
Rise Time	115VAC 230VAC		10ms 8ms	
Hold-up Time	115VAC 230VAC		10ms 20ms	
Internal Operating Frequency		65kHz		100kHz
Ripple and Noise (2)	20Mhz BW			200mVp-r

Notes:

Note2: Measured with a 0.1µF & 10µF parallel capacitor.

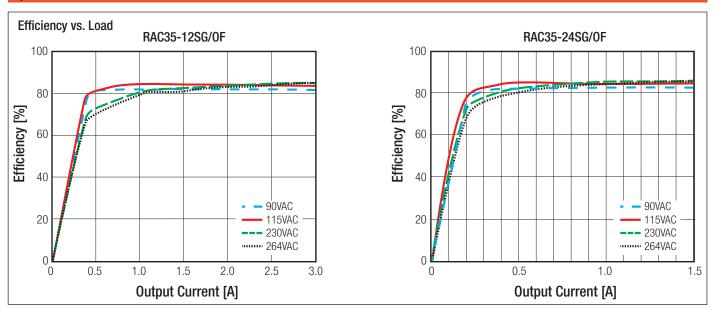
continued on next page

www.recom-power.com REV.: 0/2017 PA-1



RAC35-G/OF Series

Specifications (measured @ ta = 25°C, nominal input voltage, full load otherwise noted)



REGULATIONS		
Parameter	Condition	Value
Output Accuracy		±1.0% typ.
Load Regulation	10%-100% load	±1.0% typ.
Line Regulation		±0.5% typ.

PROTECTIONS				
Parameter	Cond	dition		Value
Input Fuse	inte	ernal	-	Γ3.15A / 250V slow blow
Short Circuit Protection				continuous, auto recovery
Over Voltage Protection (OVP)	115-135% 0	f Vout nominal		Latch OFF
Over Current Protection (OCP)	nom. Vout=	5VDC 12VDC 24VDC 48VDC	6.3A - 10.8A 3.15 - 5.4A 1.58 - 2.7A 0.78 - 1.35A	Hiccup Mode, auto recovery
Isolation Voltage	tested for 1 minute	I/P to O/P I/P to FG O/P to FG		3kVAC 1.5kVAC 0.5kVDC
Isolation Capacitance				2200pF max.
Isolation Resistance	I/P to	I/P to O/P		100M $Ω$ min.
Leakage Current		I/P to O/P O/P to FG		0.25mA max. 3.5mA max.
Insulation Grade				reinforced

ENVIRONMENTAL			
Parameter	Condition	Value	
Operating Temperature Range	with derating (see graph)	-25°C to +65°C	
Temperature Coefficient		±0.03%/°C typ.	
continued on next page			



RAC35-G/OF Series

$\label{eq:specifications} \textbf{Specifications} \ \ (\text{measured @ ta} = 25^{\circ}\text{C}, \text{nominal input voltage, full load otherwise noted})$

Parameter	Condition	Value
Operating Humidity	non-condensing	20% - 90% RH
Operating Altitude (3)		5000m
Pollution Degree		PD2
Shock		20G, 11ms, 3 times for X,Y,Z axis
MTBF	MIL-HDBK-217F G.B. +25°C	200 x 10 ³ hours

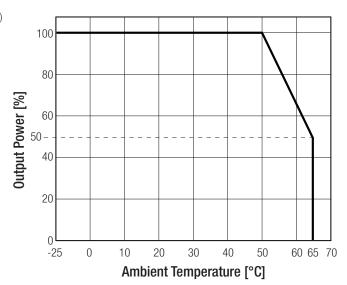
Notes:

Note2: Recognized by UL for safe operation up to 5000m. High altitude operation may impact the performance and lifetime.

Contact RECOM tech support for advice

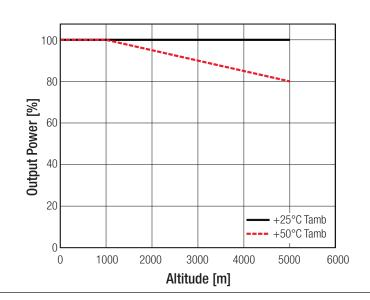
Derating Graph

(@ Chamber and natural convection 0.1m/s)



Operating Altitude

(limitation E-Cap heatsink)



SAFETY AND CERTIFICATIONS				
Certificate Type (Safety)	Report / File Number	Standard		
Information Technology Equipment, General Requirements for Safety	E196683	UL60950-1, 2nd Edition, 2014		
Information recliniology Equipment, defield nequirements for Safety	E190003	CSA C22.2 No. 60950-1-07, 2nd Ed. 2014		
Information Technology Equipment, General Requirements for Safety (LVD)	16BAS07018 11	EN60950-1, 2nd Edition, 2013		
RoHS2		RoHS 2011/65/EU + AM2015/863		
continued on next page				

www.recom-power.com REV.: 0/2017 PA-3



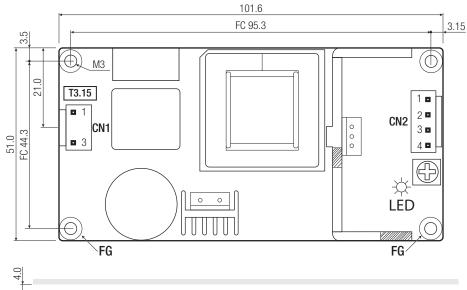
RAC35-G/OF Series

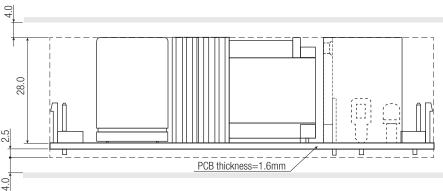
Specifications (measured @ ta = 25°C, nominal input voltage, full load otherwise noted)

EMC Compliance	Conditions	Standard / Criterion
Information technology equipment - Radio disturbance characteristics - Limits and methods of measurement	without external filter	EN55022, A2:2011, Class B
Information technology equipment - Immunity characteristics - Limits and methods of measurement		EN55024, 2010
ESD Electrostatic discharge immunity test	±4kV Contact	EN61000-4-2, Criteria A
Radiated, radio-frequency, electromagnetic field immunity test	3V/m	EN61000-4-3, Criteria A
Fast Transient and Burst Immunity	AC Power Port: ±1kV	EN61000-4-4, Criteria A
Surge Immunity	AC Power L-L ±1kV Port: L-PE ±2kV N-PE ±2kV	EN61000-4-5, Criteria B
Immunity to conducted disturbances, induced by radio-frequency fields	AC Power Port: 3V	EN61000-4-6, Criteria A
Power Magnetic Field Immunity	50Hz, 1A/m	EN61000-4-8, Criteria A
Voltage Dips and Interruptions	Dips: >95% reduction Interruption: >95%	EN61000-4-11, Criteria A EN61000-4-11, Criteria C
Limits of Harmonic Current Emissions		EN61000-3-2, Criteria A
Voltage Fluctuations and Flicker in Public Low-Voltage Systems <=16A per phase		EN61000-3-3

DIMENSIONS and PHYSICAL CHARACTERISTICS Parameter Type Value Material PCB FR4 (UL94-V0) Package Dimension (LxWxH) 101.6 x 51.0 x 28.0mm Package Weight 126g typ.

Dimension Drawing Open Frame (mm)





Connection via Connector

Suggested Plug: RECOM Connector SET OF

AC Input (CN1)

Pin #	Pin Header
1 AC/N	LANDWIN 3961P0300TN2
3 AC/L	LANDWIN 3901PU3UUTNZ

DC Output Connector (CN2)

Pin #	Pin Header
1,2 V+ 3.4 V-	LANDWIN 3962P0400T

FC= fixing centers

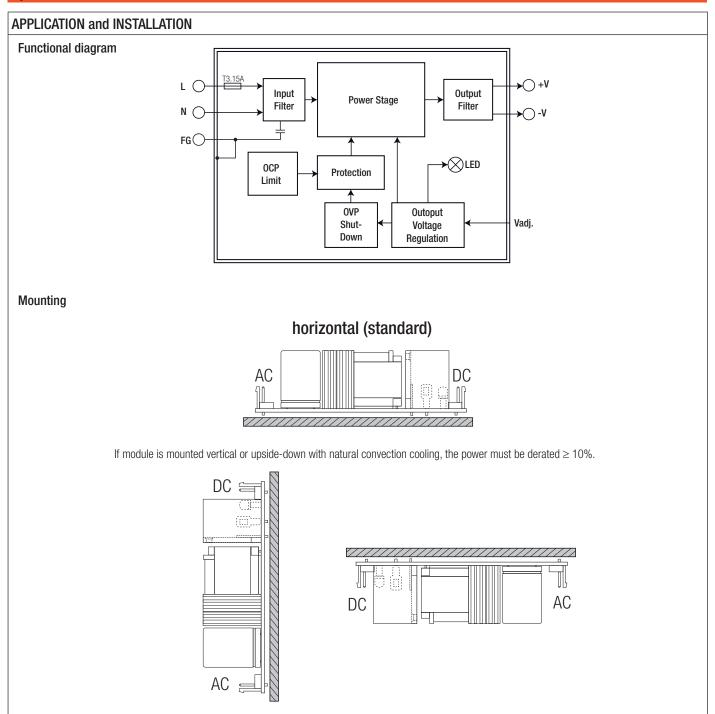
Crimp Terminal AWG Range: 18-22AWG

Tolerance: $xx.x = \pm 1.0mm$ $xx.xx = \pm 0.5mm$



RAC35-G/OF Series

Specifications (measured @ ta = 25°C, nominal input voltage, full load otherwise noted)



PACKAGING INFORMATION			
Parameter	Туре	Value	
Packaging Dimension (LxWxH)	cardboard box	174.0 x 125.0 x 266.0mm	
Packaging Quantity		10pcs	
Storage Temperature Range		-40°C to +85°C	
Storage Humidity	non-condensing	10% - 95% RH	

The product information and specifications are subject to change without prior notice. RECOM products are not authorized for use in safety-critical applications (such as life support) without RECOM's explicit written consent. A safety-critical application is defined as an application where a failure of a RECOM product may reasonably be expected to endanger or cause loss of life, inflict bodily harm or damage property. The buyer shall indemnify and hold harmless RECOM, its affiliated companies and its representatives against any damage claims in connection with the unauthorized use of RECOM products in such safety-critical applications.